

ENCLOSED ROTARY CAM SWITCH 7GN SERIES, ON-OFF SWITCH 1 POLE 32A IN PLASTIC ENCLOSURE 90X90MM WITH BLACK HANDLE

Product designation				Enclosed rotary cam switch
Product type designation General characteristics				7GN32
Switching diagram				05 - ON/OFF switch 1 pole
N° of elements				1
Mounting form				P - Plastic enclosure with black handle
Contact characteristics				
Rated insulation voltage	e Ui			
		IEC/EN	V	690
Data di incurda a collegata d	duality on I Base	UL/CSA	V	600
Rated impulse withstan			kV	6
Conventional free air th	ermai current itri	IEC/EN	Α	32
		UL/CSA	A	40
Rated operational volta	ae	02/00/1	V	480
Rated operational impu	-		kV	4
	short-circuit protection In (gG)			
		10kA	Α	32
		15kA	Α	32
		25kA	Α	32
		50kA	Α	32
Rated short time currer	nt Icw			
Considerationity		1s	kA	800 10/5 mA/V
Conductivity Operational current le IEC/EN				10/5 MA/V
Operational current le i	AC1/AC21A			
	A01/A021A		Α	32
	AC15		- 7 (
		110V	Α	25
		220/230V	Α	20
		380/400V	Α	10
		660/690V	Α	2
Rated operational power				
	Three-phase AC-3	/		
		220/230V	kW	7.5
		380/440V 500/690V	kW kW	11 11
	Single-phase AC-3	300/090 V	KVV	
	Single-phase AC-3	110V	kW	2.2
		220/230V	kW	4
		380/440V	kW	6.5
	Three-phase AC23A			
		220/230V	kW	8
		380/440V	kW	15
		500/690V	kW	18.5
	Single-phase AC23A			
		110V	kW	2.2
		220/230V 380/440V	kW kW	4 7.5
		300/440V	IX V V	7.0

ENERGY AND AUTOMATION

ENCLOSED ROTARY CAM SWITCH 7GN SERIES, ON-OFF SWITCH 1 POLE 32A IN PLASTIC ENCLOSURE 90X90MM WITH BLACK HANDLE

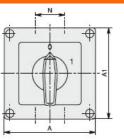
Rated operational current in DC DC21A 48V A 32 60V A 32 110V A 6 220V A 0.9 DC23A (poles in series) 24V A 32 (1) 48V A 32 (2) 60V A 32 (3) 110V A 15 (3) 220V A 12 (4)	
Here the series of the series	
60V A 32 110V A 6 220V A 0.9	
DC23A (poles in series) 24V A 32 (1) 48V A 32 (2) 60V A 32 (3) 110V A 15 (3)	
DC23A (poles in series) 220V A 0.9 24V A 32 (1) 48V A 32 (2) 60V A 32 (3) 110V A 15 (3)	
DC23A (poles in series) 24V A 32 (1) 48V A 32 (2) 60V A 32 (3) 110V A 15 (3)	
24V A 32 (1) 48V A 32 (2) 60V A 32 (3) 110V A 15 (3)	
48V A 32 (2) 60V A 32 (3) 110V A 15 (3)	
60V A 32 (3) 110V A 15 (3)	
110V A 15 (3)	
· ,	
220V A 12 (4)	
DC13	
24V A 32	
48V A 25	
60V A 16	
110V A 3	
220V A 0.5	
Power dissipation W 1.5	
Mechanical features	
Terminals screw M4	
Tightening torque for terminals max Nm 1.2	
Conductor size	
AWG - Rigid cable	
min AWG 16	
Max AWG 8	
AWG - Flexible cable	
min AWG 16	
Max AWG 10	
Conductor size (IEC) - Flexible cable	
min mm² 1.5	
Max mm² 4	
Conductor size (IEC) - Rigid cable min mm² 1.5	
Max mm ² 6	
Mechanical life cycles 5x10 ⁶	
JL technical data	
Motor power for direct-on-line control	
for three-phase motor	
120V HP 5	
240V HP 10	
480V HP 15	
600V HP 15	
for single-phase motor	
120V HP 2	
240V HP 5	
Ambient conditions	
Temperature	
Operating temperature	
min °C -25	
max °C +55	
Storage temperature	
Storage temperature min °C -40 max °C +70	

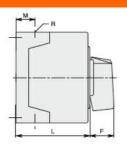
ENCLOSED ROTARY CAM SWITCH 7GN SERIES, ON-OFF SWITCH 1 POLE 32A IN PLASTIC ENCLOSURE 90X90MM WITH BLACK HANDLE

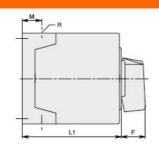
ENERGY AND AUTOMATION

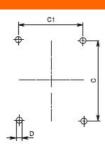
Resistance & Protection
Frontal IP degree IP65
Terminals IP degree IP00

Dimensions



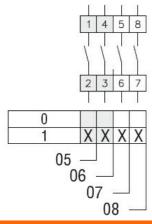






Series Enclosu	Enclosure	Number o	f elements	Dimensions								Cable	Protection		
	size	L	L1	Α	A1	C	C1	D	F	M	N	L	L1	entry	degree
7GN12	75x75	1-2	3 - 4	75	75	50	64	4.5	19	14	28	57.5	79.8	4xPG13.5	IP65
7GN20		1-2	3 - 4												
7GN25		1	2-3												
7GN12	90x90	1-3	4 - 6												
7GN20		1-3	4 - 6		1000	0000	10000	9800000	46250	10000	1000		1000000	200 12 12 12 12 12 12 12	1000000000
7GN25		1-2	3 - 4	90	90	79	63	4.5	25	19	30	71.3	98.3	4xPG16	IP65
7GN32		1 - 2	3 - 4												
7GN40		1	2-3												
7GN12	110x110	1-4	5 - 8												
7GN20		1-4	5 - 8												
7GN25		1-3	4 - 5	110	110	98.4	83	4.5	32	21	39.5	85.5	119.5	4xPG21	IP65
7GN32		1-3	4 - 5	110	110	30.4	00	7.0	02	"	00.0	00.0	113.5	TAIGET	11 00
7GN40		1-2	3 - 5												
7GN63		1-2	3 - 4												
7GN32	125x175	1 - 3	4 - 5												191
7GN40		1 - 2	3 - 4	125	175	146	112	5.5	32	21	68	84.3	118.3	4xPG21	IP65
7GN63		1 - 2	3 - 4	120	173	140	112	0.0	32	21	00	04.0	110.5	2xPG11	11 00
7GN125		1	2												
7GN32	180x254	1 - 5	6-8												
7GN40	1	1 - 4	5 - 7	180	254	120	190	5.5	32	35	76	121	175	4xPG29	IP65
7GN63	1	1 - 3	4 - 6	100	234	120	130	0.0	52	33	10	121	1/3	2xPG11	11 00
7GN125		1 - 2	3 - 4												

Wiring diagrams



Certifications and compliance

Compliance

IEC/EN/BS 60947-1

IEC/EN/BS 60947-3 IEC/EN/BS 60947-5-1

Certificates

EAC

ETIM classification



7GN3205P

ENCLOSED ROTARY CAM SWITCH 7GN SERIES, ON-OFF SWITCH 1 POLE 32A IN PLASTIC ENCLOSURE 90X90MM WITH BLACK HANDLE

ETIM 8.0

EC001029 -Selector switch, complete