

ENCLOSED ROTARY CAM SWITCH 7GN SERIES, MULTI-STEP 1-2-3, 3 POLES 25A IN PLASTIC ENCLOSURE 75X75MM WITH BLACK HANDLE

Product designation				Enclosed rotary
_				cam switch
Product type designation General characteristics				7GN25
Switching diagram	<i>-</i>			93 - Multi-step 1- 2-3 3 poles
N° of elements				5
Mounting form				P - Plastic enclosure with black handle
Contact characteristics	6			
Rated insulation voltage	je Ui			
		IEC/EN	V	690
		UL/CSA	V	600
Rated impulse withsta			kV	6
Conventional free air the	nermal current Ith		_	
		IEC/EN	A	25
Dated aparational valt	200	UL/CSA	A V	30 480
Rated operational volta Rated operational imp	<u> </u>		kV	480
	r short-circuit protection In (gG)		KV	4
Maximum ruse size ioi	short-circuit protection in (gg)	10kA	Α	25
		15kA	A	25
		25kA	Α	25
Rated short time curre	nt Icw			
		1s	kA	400
Conductivity				10/5 mA/V
Operational current le	IEC/EN			
	AC1/AC21A			
			Α	25
	AC15		_	
		110V	A	16
		220/230V	A	12
		380/400V 660/690V	A A	8 2
Rated operational pow	ver in AC	000/090 V		
rtated operational pow	Three-phase AC-3			
	Three phase 700 0	220/230V	kW	5.5
		380/440V	kW	7.5
		500/690V	kW	7.5
	Single-phase AC-3			
		110V	kW	1.5
		220/230V	kW	3
		380/440V	kW	5.5
	Three-phase AC23A			
		220/230V	kW	6.5
		380/440V	kW	11
	Single phase AC22A	500/690V	kW	11
	Single-phase AC23A	110V	kW	1.5
		220/230V	kW	3.7
		380/440V	kW	5.5
Rated operational curr	ent in DC			



ENCLOSED ROTARY CAM SWITCH 7GN SERIES, MULTI-STEP 1-2-3, 3 POLES 25A IN PLASTIC ENCLOSURE 75X75MM WITH BLACK HANDLE

	DC21A			
	DOZIA	48V	Α	25
		60V	Α	25
		110V	Α	4
		220V	Α	0.7
	DC23A (poles in series)			
	· · · (p - · · · · · · · · · · · · · · · · · ·	24V	Α	25 (1)
		48V	Α	25 (2)
		60V	Α	25 (3)
		110V	Α	12 (3)
		220V	Α	10 (4)
	DC13			
		24V	Α	25
		48V	Α	20
		60V	Α	16
		110V	Α	1.5
		220V	Α	0.4
Power dissipation			W	1.1
Mechanical features				
Terminals screw				M3.5
Tightening torque for te	rminals max		Nm	0.8
Conductor size				
	AWG - Rigid cable			
		min	AWG	20
		Max	AWG	10
	AWG - Flexible cable			
		min	AWG	20
		Max	AWG	12
	Conductor size (IEC) - Flexible cable			
	()	min	mm²	0.5
		Max	mm²	4
	Conductor size (IEC) - Rigid cable			
	3	min	mm²	0.5
		Max	mm²	4
Mechanical life			cycles	5x10 ⁶
UL technical data			, , , , ,	
Motor power for direct-	on-line control			
•	for three-phase motor			
	•	120V	HP	3
		240V	HP	5
		480V	HP	10
		600V	HP	15
	for single-phase motor			
	- •	120V	HP	1.5
		240V	HP	3
Ambient conditions				
Temperature				
•	Operating temperature			
	-	min	°C	-25
		max	°C	+55
	Storage temperature			
	-	min	°C	-40
		max	°C	+70
Resistance & Protectio	n			



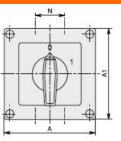
ENERGY AND AUTOMATION

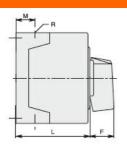
ENCLOSED ROTARY CAM SWITCH 7GN SERIES, MULTI-STEP 1-2-3, 3 POLES 25A IN PLASTIC ENCLOSURE 75X75MM WITH BLACK HANDLE

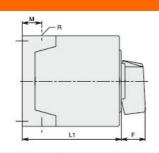
Frontal IP degree IP65

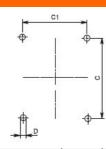
Terminals IP degree IP00

Dimensions



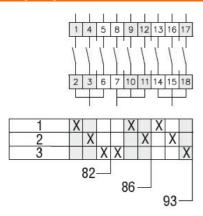






Carias	Enclosure	Number o	f elements	Dimensions								Cable	Protection		
Series	size	L	L1	Α	A1	С	C1	D	F	M	N	L	L1	entry	degree
7GN12	75x75	1-2	3 - 4												
7GN20	1	1-2	3 - 4	75	75	50	64	4.5	19	14	28	57.5	79.8	4xPG13.5	IP65
7GN25		1	2-3												
7GN12	90x90	1-3	4 - 6												
7GN20		1-3	4 - 6	00		0.000	100000	10000000	2000	100000				200000000000000000000000000000000000000	
7GN25		1-2	3 - 4	90	90	79	63	4.5	25	19	30	71.3	98.3	4xPG16	IP65
7GN32	1	1-2	3 - 4			3,500				31-3-3					31-30.3-3-17
7GN40		1	2-3												
7GN12	110x110	1-4	5 - 8							1	-				
7GN20		1 - 4	5 - 8												
7GN25		1-3	4 - 5	110	110	98.4	83	4.5	32	21	39.5	85.5	119.5	4xPG21	IP65
7GN32		1-3	4 - 5	110	110	90.4	00	4.5	32	21	39.5	05.5	119.5	417421	11.00
7GN40		1-2	3 - 5												
7GN63		1-2	3 - 4												
7GN32	125x175	1 - 3	4 - 5												
7GN40		1 - 2	3 - 4	125	175	146	112	5.5	32	21	68	84.3	118.3	4xPG21	IP65
7GN63		1 - 2	3 - 4	123	1/5	140	112	5.5	32	21	00	04.3	110.3	2xPG11	11-00
7GN125		1	2												
7GN32	180x254	1 - 5	6 - 8												
7GN40		1 - 4	5 - 7	180	254	120	190	5.5	32	35	76	121	175	4xPG29	IP65
7GN63]	1 - 3	4 - 6	100	204	120	190	5.5	32	35	76	121	1/5	2xPG11	11.00
7GN125		1 - 2	3 - 4												

Wiring diagrams



Certifications and compliance

Compliance

IEC/EN/BS 60947-1

IEC/EN/BS 60947-3

IEC/EN/BS 60947-5-1

Certificates

EAC

ETIM classification

ETIM 8.0

EC001029 -Selector switch, complete