



ROTARY CAM SWITCH 7GN SERIES, MULTI-STEP 0-1-2-3, 3 POLES 25A, MODULAR SERVICE COVER FOR 35MM DIN REAIL MOUNTING WITH BLACK HANDLE, FRONT PLATE 45X54MM

Product designation			Rotary cam
Product type designation			switches 7GN25
General characteristics			7 61420
Switching diagram			136 - Multi-step 0-1-2-3 3 poles
N° of elements			5
Mounting form			O48 - Modular service cover for 35mm din rail mounting with black handle
Contact characteristics			
Rated insulation voltage Ui			
	IEC/EN UL/CSA	V V	690 600
Rated impulse withstand voltage Uimp		kV	6
Conventional free air thermal current Ith			
	IEC/EN	A	25
Dated aparational valtage	UL/CSA	A V	30 480
Rated operational voltage Rated operational impulse voltage		kV	4
Maximum fuse size for short-circuit protection In (gG)		ΚV	
(ge)	10kA	Α	25
	15kA	Α	25
	25kA	Α	25
Rated short time current Icw			
Over Lord 2	1s	kA	400
Conductivity Operational current le IEC/EN			10/5 mA/V
AC1/AC21A			
No into z int		Α	25
AC15			_
	110V	Α	16
	220/230V	Α	12
	380/400V	A	8
Rated operational power in AC	660/690V	Α	2
Three-phase AC-3			
Tilloo pilaso Ao o	220/230V	kW	5.5
	380/440V	kW	7.5
	500/690V	kW	7.5
Single-phase AC-3			
	110V	kW	1.5
	220/230V	kW	3
Three-phase AC23A	380/440V	kW	5.5
Tillee-pilase A023A	220/230V	kW	6.5
	380/440V	kW	11
	500/690V	kW	11
Single-phase AC23A			
	110V	kW	1.5
	220/230V	kW	3.7
	380/440V	kW	5.5





ROTARY CAM SWITCH 7GN SERIES, MULTI-STEP 0-1-2-3, 3 POLES 25A, MODULAR SERVICE COVER FOR 35MM DIN REAL MOUNTING WITH BLACK HANDLE, FRONT PLATE 45X54MM

				40/104111111
Rated operational c	urrent in DC			
rated operational of	DC21A			
		48V	Α	25
		60V	Α	25
		110V	Α	4
		220V	Α	0.7
	DC23A (poles in series)			
		24V	Α	25 (1)
		48V	Α	25 (2)
		60V	Α	25 (3)
		110V	Α	12 (3)
	2010	220V	A	10 (4)
	DC13	0.417		0.5
		24V	A	25
		48V	A	20
		60V 110V	A A	16 1.5
		220V	A	0.4
Power dissipation		220 V	W	1.1
Mechanical features			VV	1.1
Terminals screw	,			M3.5
Tightening torque fo	or terminals max		Nm	0.8
Conductor size				0.0
	AWG - Rigid cable			
	, iii e i iigia esso.e	min	AWG	20
		Max	AWG	10
	AWG - Flexible cable			
		min	AWG	20
		Max	AWG	12
	Conductor size (IEC) - Flexible cable			
		min	mm²	0.5
		Max	mm²	4
	Conductor size (IEC) - Rigid cable			
		min	mm²	0.5
		Max	mm²	4
Mechanical life			cycles	5x10 ⁶
UL technical data				
Motor power for dire				
	for three-phase motor		=	
		120V	HP	3
		240V	HP	5
		480V	HP	10
		600V	HP	15
	for single-phase motor			4.5
		120V	HP	1.5
Ambient conditions		240V	HP	3
Temperature				
remperature	Operating temperature			
	Operating temperature	min	°C	-25
		max	°C	-25 +55
	Storage temperature	Παλ		100
	Giorage temperature	min	°C	-40
		max	°C	+70
		Шах		110

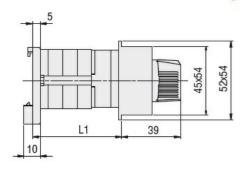


ENERGY AND AUTOMATION

ROTARY CAM SWITCH 7GN SERIES, MULTI-STEP 0-1-2-3, 3 POLES 25A, MODULAR SERVICE COVER FOR 35MM DIN REAL MOUNTING WITH BLACK HANDLE, FRONT PLATE 45X54MM

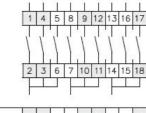
Resistance & Protection	
Frontal IP degree	IP40
Terminals IP degree	IP00

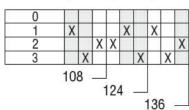
Dimensions



Series	L1			
	1	2	3	
7GN12	38.1	47.8	57.5	
7GN20	38.1	47.8	57.5	
7GN25	42.5	56.1	69.7	

Wiring diagrams





Certifications and compliance

Compliance

CSA C22.2 n° 14

IEC/EN/BS 60947-1 IEC/EN/BS 60947-3 IEC/EN/BS 60947-5-1

UL60947-4-1

Certificates

cCSAus

EAC

UL

ETIM classification

ETIM 8.0

EC001029 -Selector switch, complete