7GN25108O48

ROTARY CAM SWITCH 7GN SERIES, MULTI-STEP 0-1-2-3, 1 POLE 25A, MODULAR SERVICE COVER FOR 35MM DIN REAL MOUNTING WITH BLACK HANDLE, FRONT PLATE 45X54MM

Product designation			Rotary cam
Product type designation			switches 7GN25
General characteristics			701425
Switching diagram			108 - Multi-step 0-1-2-3 1 pole
N° of elements			2
Mounting form			O48 - Modular service cover for 35mm din rail mounting with black handle
Contact characteristics			
Rated insulation voltage Ui			
	IEC/EN UL/CSA	V V	690 600
Rated impulse withstand voltage Uimp		kV	6
Conventional free air thermal current Ith			
	IEC/EN	Α	25
But the office of the control of the	UL/CSA	A	30
Rated operational voltage		V	480
Rated operational impulse voltage		kV	4
Maximum fuse size for short-circuit protection In (gG)	10kA	Α	25
	15kA	A	25
	25kA	A	25
Rated short time current lcw			
	1s	kA	400
Conductivity			10/5 mA/V
Operational current le IEC/EN			
AC1/AC21A		А	25
AC15			
A010	110V	Α	16
	220/230V	Α	12
	380/400V	Α	8
	660/690V	Α	2
Rated operational power in AC			
Three-phase AC-3			
	220/230V	kW	5.5
	380/440V	kW	7.5
Single phase AC 2	500/690V	kW	7.5
Single-phase AC-3	110V	kW	1.5
	220/230V	kW	3
	380/440V	kW	5.5
Three-phase AC23A	223/1101		
•	220/230V	kW	6.5
	380/440V	kW	11
	500/690V	kW	11
Single-phase AC23A			
	110V	kW	1.5
	220/230V	kW	3.7
	380/440V	kW	5.5

ENERGY AND AUTOMATION

7GN25108O48

ROTARY CAM SWITCH 7GN SERIES, MULTI-STEP 0-1-2-3, 1 POLE 25A, MODULAR SERVICE COVER FOR 35MM DIN REAL MOUNTING WITH BLACK HANDLE, FRONT PLATE 45X54MM

Rated operational current in DC					
DC21A					
		48V	Α	25	
		60V	Α	25	
		110V	Α	4	
		220V	Α	0.7	
DC23A	(poles in series)				
		24V	Α	25 (1)	
		48V	Α	25 (2)	
		60V	Α	25 (3)	
		110V	Α	12 (3)	
		220V	Α	10 (4)	
DC13					
		24V	Α	25	
		48V	Α	20	
		60V	Α	16	
		110V	Α	1.5	
		220V	Α	0.4	
Power dissipation			W	1.1	
Mechanical features					
Terminals screw				M3.5	
Tightening torque for terminals	max		Nm	0.8	
Conductor size					
AWG -	· Rigid cable				
		min	AWG	20	
<u> </u>		Max	AWG	10	
AWG -	· Flexible cable				
		min	AWG	20	
<u></u>		Max	AWG	12	
Condu	ctor size (IEC) - Flexible cable				
		min	mm²	0.5	
		Max	mm²	4	
Condu	ctor size (IEC) - Rigid cable				
		min	mm²	0.5	
		Max	mm²	4	
Mechanical life			cycles	5x10 ⁶	
UL technical data					
Motor power for direct-on-line of					
for thre	ee-phase motor				
		120V	HP	3	
		240V	HP	5	
		480V	HP	10	
		600V	HP	15	
for sing	gle-phase motor				
		120V	HP	1.5	
		240V	HP	3	
Ambient conditions				3	
Temperature				3	
Temperature	ting temperature	240V	HP		
Temperature	ing temperature	240V min	HP °C	-25	
Temperature Operat		240V	HP		
Temperature Operat	ting temperature e temperature	240V min max	°C °C	-25 +55	
Temperature Operat		240V min	HP °C	-25	

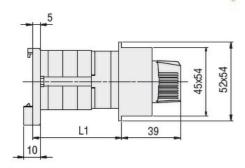


ENERGY AND AUTOMATION

ROTARY CAM SWITCH 7GN SERIES, MULTI-STEP 0-1-2-3, 1 POLE 25A, MODULAR SERVICE COVER FOR 35MM DIN REAL MOUNTING WITH BLACK HANDLE, FRONT PLATE 45X54MM

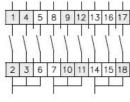
Resistance & Protection	
Frontal IP degree	IP40
Terminals IP degree	IP00

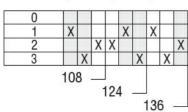
Dimensions



Series	L1		
Series	1	2	3
7GN12	38.1	47.8	57.5
7GN20	38.1	47.8	57.5
7GN25	42.5	56.1	69.7

Wiring diagrams





Certifications and compliance

Compliance

CSA C22.2 n° 14

IEC/EN/BS 60947-1 IEC/EN/BS 60947-3 IEC/EN/BS 60947-5-1

Certificates

cCSAus

UL60947-4-1

EAC UL

ETIM classification

ETIM 8.0

EC001029 -Selector switch, complete