

ENCLOSED ROTARY CAM SWITCH 7GN SERIES, ON-OFF SWITCH 1 POLE 25A IN PLASTIC ENCLOSURE 75X75MM WITH BLACK HANDLE

Product designation			Enclosed rotary
Product type designation			cam switch 7GN25
General characteristics			7 61120
Switching diagram			05 - ON/OFF switch 1 pole
N° of elements			1
Mounting form			P - Plastic enclosure with black handle
Contact characteristics			Diagramana.
Rated insulation voltage Ui			
	IEC/EN UL/CSA	V V	690 600
Rated impulse withstand voltage Uimp	UL/CSA	v kV	6
Conventional free air thermal current Ith		IX V	
	IEC/EN	Α	25
	UL/CSA	Α	30
Rated operational voltage		V	480
Rated operational impulse voltage		kV	4
Maximum fuse size for short-circuit protection In (gG)			
	10kA	A	25
	15kA 25kA	A	25 25
Rated short time current Icw	ZOKA	A	25
Nated Short time current icw	1s	kA	400
Conductivity	13	TO V	10/5 mA/V
Operational current le IEC/EN			
AC1/AC21A			
		Α	25
AC15			
	110V	Α	16
	220/230V	A	12
	380/400V 660/690V	A A	8
Rated operational power in AC	000/090 V	A	2
Three-phase AC-3			
	220/230V	kW	5.5
	380/440V	kW	7.5
	500/690V	kW	7.5
Single-phase AC-3			
	110V	kW	1.5
	220/230V	kW	3
Three-phase AC23A	380/440V	kW	5.5
Tillee-pilase AG23A	220/230V	kW	6.5
	380/440V	kW	11
	500/690V	kW	11
Single-phase AC23A			
	110V	kW	1.5
	220/230V	kW	3.7
Rated operational current in DC	380/440V	kW	5.5



ENCLOSED ROTARY CAM SWITCH 7GN SERIES, ON-OFF SWITCH 1 POLE 25A IN PLASTIC **ENCLOSURE 75X75MM WITH BLACK HANDLE**

	DC21A			
		48V	Α	25
		60V	Α	25
		110V	Α	4
		220V	Α	0.7
	DC23A (poles in series)			
		24V	Α	25 (1)
		48V	Α	25 (2)
		60V	Α	25 (3)
		110V	Α	12 (3)
		220V	Α	10 (4)
	DC13			
		24V	Α	25
		48V	Α	20
		60V	Α	16
		110V	A	1.5
		220V	A	0.4
Power dissipation		v	W	1.1
Mechanical features			VV	1.1
Terminals screw				M3.5
Tightening torque for te	rminale may		Nm	0.8
Conductor size	IIIIIIIais IIIax		INIII	0.0
Conductor size	ANAC Digid coble			
	AWG - Rigid cable		A1A/O	0.0
		min	AWG	20
		Max	AWG	10
	AWG - Flexible cable			
		min	AWG	20
		Max	AWG	12
	Conductor size (IEC) - Flexible cable			
		min	mm²	0.5
		Max	mm²	4
	Conductor size (IEC) - Rigid cable			
		min	mm²	0.5
		Max	mm²	4
Mechanical life			cycles	5x10 ⁶
UL technical data				
Motor power for direct-	on-line control			
•	for three-phase motor			
	•	120V	HP	3
		240V	HP	5
		480V	HP	10
		600V	HP	15
	for single-phase motor			-
	.s. sg.o pridoo motor	120V	HP	1.5
		240V	HP	3
Ambient conditions		<u>-</u> ∓0 v		
Temperature				
romporaturo	Operating temperature			
	Operating temperature	min	°C	-25
		min	°C	
	Characte temporarium	max	U .	+55
	Storage temperature		۰.	40
		min	°C	-40
		max	°C	+70
Resistance & Protectio	n			

2/3

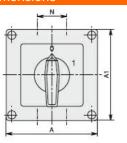
ENERGY AND AUTOMATION

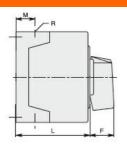
ENCLOSED ROTARY CAM SWITCH 7GN SERIES, ON-OFF SWITCH 1 POLE 25A IN PLASTIC ENCLOSURE 75X75MM WITH BLACK HANDLE

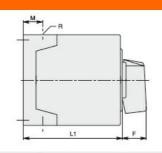
Frontal IP degree IP65

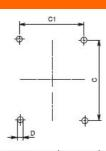
Terminals IP degree IP00

Dimensions



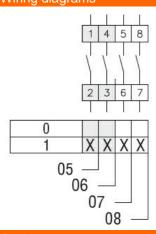






Series	Enclosure size	Number o	f elements	Dimensions								Cable	Protection		
		L	L1	Α	A1	C	C1	D	F	M	N	L	L1	entry	degree
7GN12	75x75	1-2	3 - 4												
7GN20		1-2	3 - 4	75	75	50	64	4.5	19	14	28	57.5	79.8	4xPG13.5	IP65
7GN25		1	2-3												
7GN12	90x90	1-3	4 - 6												
7GN20]	1-3	4 - 6	0.000		0.00	100000	10000000	2000	100000				200000000000000000000000000000000000000	100000000000000000000000000000000000000
7GN25		1-2	3 - 4	90	90	79	63	4.5	25	19	30	71.3	98.3	4xPG16	IP65
7GN32]	1 - 2	3 - 4							337.55					31-30-34-17
7GN40		1	2-3												
7GN12	110x110	1 - 4	5 - 8												
7GN20		1 - 4	5 - 8												
7GN25		1-3	4 - 5	110	110	98.4	83	4.5	32	21	39.5	85.5	119.5	4xPG21	IP65
7GN32		1-3	4 - 5	110	110	30.4	00	4.5	32	21	39.3	00.0	119.5	47.5021	11.00
7GN40		1-2	3 - 5												
7GN63		1-2	3 - 4												
7GN32	125x175	1 - 3	4 - 5												191
7GN40		1 - 2	3 - 4	125	175	146	112	5.5	32	21	68	84.3	118.3	4xPG21	IP65
7GN63		1 - 2	3 - 4	123	173	140	112	0.0	32	21	00	04.0	110.5	2xPG11	11 00
7GN125		1	2							,					
7GN32	180x254	1 - 5	6 - 8												
7GN40	1	1 - 4	5 - 7	180	254	120	190	5.5	32	35	76	121	175	4xPG29	IP65
7GN63]	1 - 3	4 - 6	100	234	120	130	0.0	02	33	,,,	121	1/3	2xPG11	11 00
7GN125		1-2	3 - 4												

Wiring diagrams



Certifications and compliance

Compliance

IEC/EN/BS 60947-1

IEC/EN/BS 60947-3

IEC/EN/BS 60947-5-1

Certificates

EAC

ETIM classification

ETIM 8.0

EC001029 -Selector switch, complete