

7GN201100 ROTARY CAM SWITCH 7GN SERIES, MULTI-STEP 0-1-2-3-4-5, 1 POLE 20A, FOR REAR MOUNTING WITH BLACK HANDLE, FRONT PLATE 48X48MM

Product designation			Rotary cam switches
Product type designation			7GN20
General characteristics			440 M K
Switching diagram			110 - Multi-step 0-1-2-3-4-5 1 pole
N° of elements			3
Mounting form			O - Rear mounting with black handle
Contact characteristics			
Rated insulation voltage Ui			
	IEC/EN	V	690
	UL/CSA	V	600
Rated impulse withstand voltage Uimp		kV	6
Conventional free air thermal current Ith	· - - · - ·		
	IEC/EN	A	20
	UL/CSA	<u>A</u>	20
Rated operational voltage		V	480
Rated operational impulse voltage		kV	4
Maximum fuse size for short-circuit protection In (gG)	401-4	٨	20
	10kA 15kA	A A	20 16
	25kA	A	16
Rated short time current Icw	20101	/\	10
	1s	kA	250
Conductivity			10/5 mA/V
Operational current le IEC/EN			
AC1/AC21A			
		А	20
AC15			
	110V	А	10
	220/230V	А	8
	380/400V	А	6
	660/690V	A	1.5
Rated operational power in AC			
Three-phase AC-3			0
	220/230V	kW	3
	380/440V	kW	5.5 5.5
Single-phase AC-3	500/690V	kW	5.5
Single-phase AC-3	110V	kW	0.8
	220/230V	kw	2.2
	380/440V	kW	3
Three-phase AC23A	550/4401	17.4.4	0
	220/230V	kW	5
	380/440V	kW	7.5
	500/690V	kW	7.5
Single-phase AC23A			
	110V	kW	0.8
	220/230V	kW	2.5
	380/440V	kW	3.7

Rated operational current in DC

7GN201100

7GN20110O



ROTARY CAM SWITCH 7GN SERIES, MULTI-STEP 0-1-2-3-4-5, 1 POLE 20A, FOR REAR MOUNTING WITH BLACK HANDLE, FRONT PLATE 48X48MM


	DC21A			
	DCZTA	48V	А	20
		40V 60V	A	20
		110V	A	4
		220V	A	0.6
		440V	A	0.25
	DC23A (poles in series)	1101	7.	0.20
		24V	А	20 (1)
		48V	A	20 (2)
		60V	A	20 (3)
		110V	A	10 (3)
		220V	A	8 (4)
	DC13	_		- ()
		24V	А	20
		48V	А	16
		60V	А	12
		110V	А	1
		220V	A	0.4
		440V	A	0.15
Power dissipation			W	0.8
Mechanical features				
Terminals screw				M3
Tightening torque for te	erminals max		Nm	0.5
Conductor size				
	AWG - Rigid cable			
		min	AWG	20
		Max	AWG	12
	AWG - Flexible cable			
		min	AWG	20
		Max	AWG	14
	Conductor size (IEC) - Flexible cable			
		min	mm²	0.5
		Max	mm²	2.5
	Conductor size (IEC) - Rigid cable			
		min	mm²	0.5
		Max	mm²	2.5
Mechanical life			cycles	5x10 ⁶
UL technical data				
Motor power for direct-	on-line control			
	for three-phase motor			
		120V	HP	1.5
		240V	HP	3
		480V	HP	7.5
		600V	HP	10
	for single-phase motor		_	
		120V	HP	0.75
		240V	HP	2
Ambient conditions				
Temperature				
	Operating temperature			
		min	°C	-25
		max	°C	+55
	Storage temperature			
		min	°C	-40

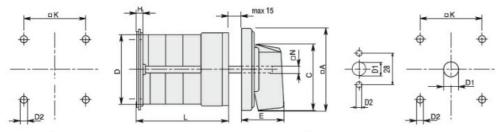
7GN201100

The characteristics described in this document are subject to updates or modifications at any time. The descriptions, technical and functional information, illustrations and instructions in this brochure are purely illustrative, and are consequently not contractually binding



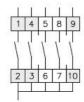
7GN201100 ROTARY CAM SWITCH 7GN SERIES, MULTI-STEP 0-1-2-3-4-5, 1 POLE 20A, FOR REAR MOUNTING WITH BLACK HANDLE, FRONT PLATE 48X48MM





Series				Dimer	nsions								LI	Number	of eler	nents				
Series	□A	С	ØD	ØD2	Е	Н	۵K	۵N	1	2	3	4	5	6	7	8	9	10	11	12
7GN12	48	39.5	39	5	26.5	5	36	6	38.1	47.8	57.5	67.2	76.9	86.6	96.3	106	115.7	125.4	135.1	144.8
7GN20	48	39.5	39	5	26.5	5	36	6	38.1	47.8	57.5	67.2	76.9	86.6	96.3	106	115.7	125.4	135.1	144.8
7GN25	48	39.5	43	5	26.5	5	36	6	42.5	56.1	69.7	83.3	96.9	110.5	124.1	137.7	151.3	164.9	178.5	192.1
7GN32	65	53	58	5	34.5	5.5	48	7	48.5	63.6	78.7	93.8	108.9	124	139.1	154.2	169.3	184.4	199.5	214.6
7GN40	65	53	58	5	34.5	5.5	48	7	48.5	63.6	78.7	93.8	108.9	124	139.1	154.2	169.3	184.4	199.5	214.6
7GN63	65	53	62	6	34.5	7.5	68	7	53.3	71.4	89.5	107.6	125.7	143.8	161.9	180	198.1	216.2	234.3	252.4
7GN125	90	70.5	86	6	41.4	7.5	68	9	74.8	103.9	133	162.1	191.2	220.3	249.4	278.5	307.6	336.7	365.8	394.9

Wiring diagrams



F				X	1
F		Х			2
X					3
			Х		4
	Х				5

Certifications and compliance

Compliance

Compliance		
	CSA C22.2 n° 14	
	IEC/EN/BS 60947-1	
	IEC/EN/BS 60947-3	
	IEC/EN/BS 60947-5-1	
	UL60947-4-1	
Certificates		
	cCSAus	
	EAC	
	UL	
ETIM classification		
ETIM 8.0		EC001029 - Selector switch, complete

7GN20110O