



ENCLOSED ROTARY CAM SWITCH 7GN SERIES, MULTI-STEP 1-2-3, 2 POLES 16A IN PLASTIC ENCLOSURE 75X75MM WITH BLACK HANDLE

Product designation				Enclosed rotary
_				cam switch
Product type designat General characteristic				7GN12
Switching diagram				86 - Multi-step 1- 2-3 2 poles
N° of elements				3
Mounting form				P - Plastic enclosure with black handle
Contact characteristics	S			Diagramate
Rated insulation voltage	ge Ui			
		IEC/EN	V	690
		UL/CSA	V	600
Rated impulse withsta			kV	6
Conventional free air t	hermal current Ith			
		IEC/EN	Α	16
		UL/CSA	Α	15
Rated operational volt			V	480
Rated operational imp	<u> </u>		kV	4
Maximum fuse size fo	r short-circuit protection In (gG)			
		10kA	Α	16
		15kA	Α	10
		25kA	A	10
Rated short time curre	ent Icw			
		1s	kA	200
Conductivity				10/5 mA/V
Operational current le				
	AC1/AC21A			
			Α	16
	AC15		_	
		110V	Α	10
		220/230V	A	8
		380/400V	A	4
Data Languetta al ca		660/690V	Α	1.5
Rated operational pow				
	Three-phase AC-3	220/2201/	12147	2.5
		220/230V 380/440V	kW kW	2.5 4
		500/690V	kW	5.5
	Single-phase AC-3	300/090 V	KVV	5.5
	Single-phase AU-3	110V	kW	0.8
		220/230V	kW	1.5
		380/440V	kW	2.2
	Three-phase AC23A	300/440 V	IXVV	<u> </u>
	THIO PHOO NOZON	220/230V	kW	3
		380/440V	kW	5.5
		500/690V	kW	7.5
	Single-phase AC23A	230,000 1		
	g p	110V	kW	0.8
		220/230V	kW	1.7
		380/440V	kW	3
Rated operational curr	rent in DC			_





ENCLOSED ROTARY CAM SWITCH 7GN SERIES, MULTI-STEP 1-2-3, 2 POLES 16A IN PLASTIC ENCLOSURE 75X75MM WITH BLACK HANDLE

	DC21A			
	DOZIA	48V	Α	12
		60V	A	12
		110V	A	4
		220V	A	0.6
		440V	A	0.25
	DC23A (poles in series)	440 V	^	0.25
	DOZSA (poles in series)	24V	Α	10 (1)
		48V		
			A	10 (2)
		60V	A	10 (3)
		110V	A	5 (3)
	DC42	220V	Α	5 (4)
	DC13	24)/	۸	40
		24V	A	12
		48V	A	10
		60V	Α	8
		110V	Α	1
		220V	Α	0.4
		440V	Α	0.15
Power dissipation			W	0.8
Mechanical features				110
Terminals screw				M3
Tightening torque for to	erminals max		Nm	0.5
Conductor size				
	AWG - Rigid cable			
		min	AWG	20
		Max	AWG	12
	AWG - Flexible cable			
		min	AWG	20
		Max	AWG	14
	Conductor size (IEC) - Flexible cable			
		min	mm²	0.5
		Max	mm²	2.5
	Conductor size (IEC) - Rigid cable			_
		min	mm²	0.5
		Max	mm²	2.5
Mechanical life			cycles	3x10 ⁶
UL technical data				
Motor power for direct-	-on-line control			
	for three-phase motor			
		120V	HP	1.5
		240V	HP	3
	for single-phase motor			
		120V	HP	0.5
		240V	HP	1
Ambient conditions				
Temperature				
	Operating temperature			
		min	°C	-25
		max	°C	+55
	Storage temperature			
		min	°C	-40
		min max	°C	-40 +70
Resistance & Protection				



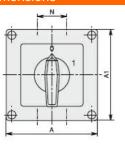
ENERGY AND AUTOMATION

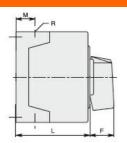
ENCLOSED ROTARY CAM SWITCH 7GN SERIES, MULTI-STEP 1-2-3, 2 POLES 16A IN PLASTIC ENCLOSURE 75X75MM WITH BLACK HANDLE

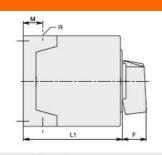
Frontal IP degree IP65

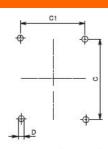
Terminals IP degree IP00

Dimensions



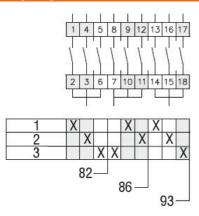






Series	Enclosure size	Number o	f elements	Dimensions								Cable	Protection		
		L	L1	Α	A1	C	C1	D	F	M	N	L	L1	entry	degree
7GN12	75x75	1-2	3 - 4												
7GN20		1-2	3 - 4	75	75	50	64	4.5	19	14	28	57.5	79.8	4xPG13.5	IP65
7GN25		1	2-3												
7GN12	90x90	1-3	4 - 6												
7GN20]	1-3	4 - 6	0.000		0.00	100000	10000000	2000	100000				200000000000000000000000000000000000000	100000000000000000000000000000000000000
7GN25		1-2	3 - 4	90	90	79	63	4.5	25	19	30	71.3	98.3	4xPG16	IP65
7GN32]	1 - 2	3 - 4							337.55					31-30.5457
7GN40		1	2-3												
7GN12	110x110	1 - 4	5 - 8												
7GN20		1 - 4	5 - 8												
7GN25		1-3	4 - 5	110	110	98.4	83	4.5	32	21	39.5	85.5	119.5	4xPG21	IP65
7GN32		1-3	4 - 5	110	110	30.4	00	4.5	32	21	39.3	00.0	119.5	47.5021	11.00
7GN40		1-2	3 - 5												
7GN63		1-2	3 - 4												
7GN32	125x175	1 - 3	4 - 5												191
7GN40		1 - 2	3 - 4	125	175	146	112	5.5	32	21	68	84.3	118.3	4xPG21	IP65
7GN63		1 - 2	3 - 4	123	173	140	112	0.0	32	21	00	04.0	110.5	2xPG11	11 00
7GN125		1	2							,					
7GN32	180x254	1 - 5	6 - 8												
7GN40	1	1 - 4	5 - 7	180	254	120	190	5.5	32	35	76	121	175	4xPG29	IP65
7GN63]	1 - 3	4 - 6	100	234	120	130	0.0	02	33	,,,	121	1/3	2xPG11	11 00
7GN125		1-2	3 - 4												

Wiring diagrams



Certifications and compliance

Compliance

IEC/EN/BS 60947-1

IEC/EN/BS 60947-3 IEC/EN/BS 60947-5-1

Certificates

EAC

ETIM classification

ETIM 8.0

EC001029 -Selector switch, complete