



ENCLOSED ROTARY CAM SWITCH 7GN SERIES, MULTI-STEP 1-2-3-4, 1 POLE 125A IN PLASTIC ENCLOSURE 180X254MM WITH BLACK HANDLE

Product designation			Enclosed rotary cam switch
Product type designation General characteristics			7GN125
Switching diagram			83 - Multi-step 1- 2-3-4 1 pole
N° of elements			2
Mounting form			P - Plastic enclosure with black handle
Contact characteristics			
Rated insulation voltage Ui			
	IEC/EN	V	690
Detections describe to a describe as I lines	UL/CSA	V	600
Rated impulse withstand voltage Uimp Conventional free air thermal current Ith		kV	6
Conventional nee all thermal current ith	IEC/EN	Α	125
	UL/CSA	A	130
Rated operational voltage	02/00/(V	690
Rated operational impulse voltage		kV	6
Maximum fuse size for short-circuit protection In (gG)			
	10kA	Α	125
	15kA	Α	100
	25kA	Α	100
	50kA	Α	100
Pote Laboration and the	63kA	A	100
Rated short time current lcw	10	kA	2100
Conductivity	1s	KA	10/5 mA/V
Operational current le IEC/EN			10/3 1117/ V
AC1/AC21A			
, , <u>, , , , , , , , , , , , , , , , , </u>		Α	125
AC15			
	110V	Α	40
	220/230V	Α	28
	380/400V	Α	15
	660/690V	Α	5
Rated operational power in AC			
Three-phase AC-3	000/000\	1-107	40.5
	220/230V 380/440V	kW kW	18.5 37
	500/690V	kW	33
Single-phase AC-3	300/030 V	KVV	
Single phase / to 5	110V	kW	5
	220/230V	kW	11
	380/440V	kW	15
Three-phase AC23A			
	220/230V	kW	30
	380/440V	kW	45
	500/690V	kW	37
Single-phase AC23A	440)	1344	_
	110V	kW	5
	220/230V	kW	11



ENCLOSED ROTARY CAM SWITCH 7GN SERIES, MULTI-STEP 1-2-3-4, 1 POLE 125A IN PLASTIC ENCLOSURE 180X254MM WITH BLACK HANDLE

		380/440V	kW	15
Rated operational cur	rent in DC			
	DC21A			
		48V	Α	125
		60V	Α	80
		110V	A	10
	DOOM (called to a dea)	220V	A	1.2
	DC23A (poles in series)	0.41/	^	405 (4)
		24V	A	125 (1)
		48V	A	125 (2)
		60V 110V	A	125 (3)
		220V	A A	50 (3)
	DC13	2201	A	20 (4)
	DC13	24V	۸	125
		24 V 48 V	A A	125 100
		60V	A	50
		110V	A	4
Power dissipation		1100	W	6.3
Mechanical features			V V	0.0
Terminals screw				M2X5
Tightening torque for	terminals max		Nm	2
Conductor size	terrinals max		1 4111	
0011440101 0120	AWG - Rigid cable			
	7000 Tagla dable	min	AWG	14
		Max	AWG	1/0
	AWG - Flexible cable	Wich	71110	170
	ATTO TRANSPORTED	min	AWG	14
		Max	AWG	1/0
	Conductor size (IEC) - Flexible cable	West	7	.,,,
	0011446161 0120 (120) 1 10/11216 04216	min	mm²	2.5
		Max	mm²	50
	Conductor size (IEC) - Rigid cable			
		min	mm²	2.5
		Max	mm²	50
Mechanical life			cycles	1X10 ⁶
UL technical data				
Motor power for direc	t-on-line control			
	for three-phase motor			
	•	120V	HP	15
		240V	HP	25
		480V	HP	50
		600V	HP	40
	for single-phase motor			
	.	120V	HP	5
		240V	HP	15
Ambient conditions				
Temperature				
	Operating temperature			
		min	°C	-25
		max	°C	+55
	Storage temperature			
		min	°C	-40
		max	°C	+70

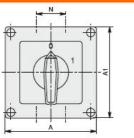
ENERGY AND AUTOMATION

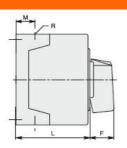
ENCLOSED ROTARY CAM SWITCH 7GN SERIES, MULTI-STEP 1-2-3-4, 1 POLE 125A IN PLASTIC ENCLOSURE 180X254MM WITH BLACK HANDLE

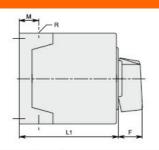
Resistance & Protection

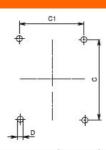
Frontal IP degree IP65
Terminals IP degree IP00

Dimensions



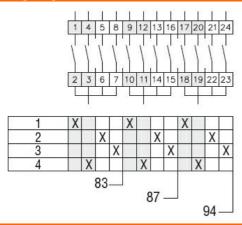






Series	Enclosure size	Number o	f elements	ts Dimensions							Cable	Protection			
		L	L1	Α	A1	C	C1	D	F	M	N	L	L1	entry	degree
7GN12	75x75	1-2	3 - 4												
7GN20]	1-2	3 - 4	75	75	50	64	4.5	19	14	28	57.5	79.8	4xPG13.5	IP65
7GN25		1	2-3												
7GN12	90x90	1 - 3	4 - 6												
7GN20		1-3	4 - 6	8408	3000	555	252.50	9807030	46214	1500.00	5222		10000000	800000000000000000000000000000000000000	10000000
7GN25		1-2	3 - 4	90	90	79	63	4.5	25	19	30	71.3	98.3	4xPG16	IP65
7GN32		1-2	3 - 4												
7GN40		1	2-3												
7GN12	110x110	1-4	5 - 8												
7GN20		1-4	5 - 8												
7GN25		1-3	4 - 5	110	110	98.4	83	4.5	32	21	39.5	85.5	119.5	4xPG21	IP65
7GN32		1-3	4 - 5	110	110	30.4	00	7.0	02	21	00.0	00.0	113.5	TAI GET	11 00
7GN40		1-2	3 - 5												
7GN63		1-2	3 - 4												
7GN32	125x175	1 - 3	4 - 5												
7GN40		1 - 2	3 - 4	125	175	146	112	5.5	32	21	68	84.3	118.3	4xPG21	IP65
7GN63	1	1 - 2	3 - 4	120	175	140	112	0.0	02	21	00	04.0	110.0	2xPG11	11 00
7GN125		1	2												
7GN32	180x254	1 - 5	6-8												
7GN40	1	1 - 4	5 - 7	180	254	120	190	5.5	32	35	76	121	175	4xPG29	IP65
7GN63	1	1 - 3	4 - 6	100	204	120	130	0.0	J.	- 55	,,,	,21	,,,,	2xPG11	11 30
7GN125		1-2	3 - 4												

Wiring diagrams



Certifications and compliance

Compliance

IEC/EN/BS 60947-1

IEC/EN/BS 60947-3

IEC/EN/BS 60947-5-1

Certificates

EAC

ETIM classification



7GN12583P

ENCLOSED ROTARY CAM SWITCH 7GN SERIES, MULTI-STEP 1-2-3-4, 1 POLE 125A IN PLASTIC ENCLOSURE 180X254MM WITH BLACK HANDLE

ETIM 8.0

EC001029 -Selector switch, complete