

ENCLOSED ROTARY CAM SWITCH 7GN SERIES, CHANGEOVER SWITCH 3 POLES 16A IN PLASTIC ENCLOSURE 75X75MM WITH BLACK HANDLE

Product designation				Rotary cam switches
Product type designation	on			7GN12
General characteristics				
Switching diagram				53 - Changeover switch 3 poles - 2 speed motor starting with separate windings
N° of elements				3
Mounting form				P - Plastic enclosure with black handle
Contact characteristics				
Rated insulation voltage	e Ui			
		IEC/EN	V	690
		UL/CSA	V	600
Rated impulse withstar			kV	6
Conventional free air th	ermal current Ith			
		IEC/EN	Α	16
		UL/CSA	A	15
Rated operational volta			V	480
Rated operational impu			kV	4
Maximum fuse size for	short-circuit protection In (gG)	401.4		4.0
		10kA	A	16
		15kA	A	10
Data I de at Cara a con-		25kA	Α	10
Rated short time currer	nt ICW	4 -	1. 0	000
Conductivity		1s	kA	200 10/5 mA/V
Conductivity Operational current le	EC/EN			10/5 IIIA/ V
Operational current le	AC1/AC21A			
	ACT/ACZTA		Α	16
	AC15			10
	A010	110V	Α	10
		220/230V	A	8
		380/400V	Α	4
		660/690V	Α	1.5
Rated operational power	er in AC			
	Three-phase AC-3			
		220/230V	kW	2.5
		380/440V	kW	4
		500/690V	kW	5.5
	Single-phase AC-3			
		110V	kW	0.8
		220/230V	kW	1.5
		380/440V	kW	2.2
	Three-phase AC23A			•
		220/230V	kW	3
		380/440V	kW	5.5
	Cingle phase ACCCA	500/690V	kW	7.5
	Single-phase AC23A	110V	12///	0.0
		1100	kW	0.8



ENCLOSED ROTARY CAM SWITCH 7GN SERIES, CHANGEOVER SWITCH 3 POLES 16A IN PLASTIC ENCLOSURE 75X75MM WITH BLACK HANDLE

		220/230V	kW	1.7
		380/440V	kW	3
Rated operational curr	rent in DC			
	DC21A			
		48V	Α	12
		60V	Α	12
		110V	Α	4
		220V	Α	0.6
		440V	Α	0.25
	DC23A (poles in series)			
	(perso in eemes)	24V	Α	10 (1)
		48V	Α	10 (2)
		60V	A	10 (3)
		110V	A	5 (3)
		220V	A	5 (4)
	DC13	220 V		J (4)
	5010	24V	Α	12
		24 V 48 V		10
		48 V 60 V	A	
			A	8
		110V	A	1
		220V	A	0.4
		440V	A	0.15
Power dissipation			W	0.8
Mechanical features				
Terminals screw				M3
Tightening torque for t	erminals max		Nm	0.5
Conductor size				
	AWG - Rigid cable			
		min	AWG	20
		Max	AWG	12
	AWG - Flexible cable			
		min	AWG	20
		Max	AWG	14
	Conductor size (IEC) - Flexible cable			
		min	mm²	0.5
		Max	mm²	2.5
	Conductor size (IEC) - Rigid cable			
	, , ,	min	mm²	0.5
		Max	mm²	2.5
Mechanical life			cycles	3x10 ⁶
UL technical data			.,	
Motor power for direct	-on-line control			
	for three-phase motor			
	and phase motor	120V	HP	1.5
		240V	HP	3
		480V	HP	50
		600V	HP	40
	for single phase mater	۷۵۵۷	пР	40
	for single-phase motor	10011		0.5
		120V	HP	0.5
		240V	HP	1
Ambient conditions				
Temperature				
	Operating temperature			
		min	°C	-25



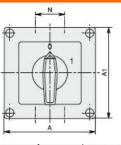
ENCLOSED ROTARY CAM SWITCH 7GN SERIES, CHANGEOVER SWITCH 3 POLES 16A IN PLASTIC ENCLOSURE 75X75MM WITH BLACK HANDLE

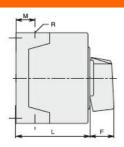
	max	°C	+55	
Storage temperature				
	min	°C	-40	
	max	°C	+70	

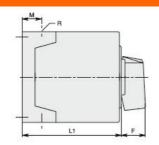
Resistance & Protection

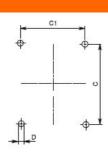
Frontal IP degree	IP65
Terminals IP degree	IP00

Dimensions



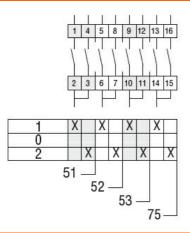






Series	Enclosure size	Number o	f elements	Dimensions								Cable	Protection		
Series		L	L1	Α	A1	С	C1	D	F	M	N	L	L1	entry	degree
7GN12	75x75	1-2	3 - 4												
7GN20		1-2	3 - 4	75	75	50	64	4.5	19	14	28	57.5	79.8	4xPG13.5	IP65
7GN25		1	2-3												
7GN12	90x90	1-3	4 - 6												
7GN20		1-3	4 - 6	001		0.000	100000	10000000	2000	100000				200000000000000000000000000000000000000	024000000
7GN25		1-2	3 - 4	90	90	79	63	4.5	25	19	30	71.3	98.3	4xPG16	IP65
7GN32		1-2	3 - 4			3.550				37-33					30.30.555
7GN40		1	2-3												
7GN12	110x110	1 - 4	5 - 8												
7GN20		1 - 4	5 - 8												
7GN25		1-3	4 - 5	110	110	98.4	83	4.5	32	21	39.5	85.5	119.5	4xPG21	IP65
7GN32		1-3	4 - 5	110	110	90.4	00	4.5	32	21	39.5	05.5	119.5	417621	1100
7GN40		1-2	3 - 5												
7GN63		1-2	3 - 4												
7GN32	125x175	1 - 3	4 - 5												W I
7GN40		1 - 2	3 - 4	125	175	146	112	5.5	32	21	68	84.3	118.3	4xPG21	IP65
7GN63		1 - 2	3 - 4	123	1/5	140	112	5.5	32	21	00	04.3	110.3	2xPG11	1100
7GN125		1	2												
7GN32	180x254	1 - 5	6 - 8												
7GN40		1 - 4	5 - 7	180	254	120	190	5.5	32	35	76	121	175	4xPG29	IP65
7GN63]	1 - 3	4 - 6	100	204	120	190	5.5	32	35	16	121	1/5	2xPG11	1100
7GN125		1-2	3 - 4												

Wiring diagrams



Certifications and compliance

Compliance

IEC/EN/BS 60947-1

IEC/EN/BS 60947-3

IEC/EN/BS 60947-5-1

Certificates



7GN1253P

ENCLOSED ROTARY CAM SWITCH 7GN SERIES, CHANGEOVER SWITCH 3 POLES 16A IN PLASTIC ENCLOSURE 75X75MM WITH BLACK HANDLE

EAC

ETIM classification

ETIM 8.0 EC001105 - Off-load switch