



ENCLOSED ROTARY CAM SWITCH 7GN SERIES, 3-PHASE MOTOR REVERSING SWITCH WITH SPRING RETURN 125A IN PLASTIC ENCLOSURE 180X254MM WITH RED/YELLOW HANDLE

Product designation				Enclosed rotary cam switch
Product type designati	on			7GN125
General characteristics				
Switching diagram				26 - 3-phase motor reversing switch with spring return
N° of elements				3
Mounting form				P25 - Plastic enclosure with red/yellow handle
Contact characteristics				
Rated insulation voltag	e Ui			
		IEC/EN	V	690
		UL/CSA	V	600
Rated impulse withstar			kV	6
Conventional free air th	nermal current Ith			
		IEC/EN	Α	125
		UL/CSA	A	130
Rated operational volta			V	690
Rated operational impo			kV	6
Maximum fuse size for	short-circuit protection In (gG)			
		10kA	Α	125
		15kA	Α	100
		25kA	Α	100
		50kA	Α	100
<del></del>		63kA	Α	100
Rated short time curre	nt Icw			2422
0 1 ""		1s	kA	2100
Conductivity	IEO/EN			10/5 mA/V
Operational current le				
	AC1/AC21A		۸	405
	1045		A	125
	AC15	440)/	۸	40
		110V	A	40
		220/230V	A	28
		380/400V 660/690V	A A	15 5
Rated operational pow	or in AC	000/090 V	A	<u> </u>
Rated operational pow	Three-phase AC-3			
	Three-phase AC-3	220/230V	kW	18.5
		380/440V	kW	37
		500/690V	kW	33
	Single-phase AC-3	300/090 V	N V V	33
	Omgre-pridae AO-3	110V	kW	5
		220/230V	kW	11
		380/440V	kW	15
	Three-phase AC23A	330/ TTO V	17.4.4	
	111100 p11000 A020A	220/230V	kW	30
		380/440V	kW	45
		500/690V	kW	37
	Single-phase AC23A	230,000		
	3 - 1	110V	kW	5
				-





ENCLOSED ROTARY CAM SWITCH 7GN SERIES, 3-PHASE MOTOR REVERSING SWITCH WITH SPRING RETURN 125A IN PLASTIC ENCLOSURE 180X254MM WITH RED/YELLOW HANDLE

		000/0001/		
		220/230V	kW	11
Data dan anational aum		380/440V	kW	15
Rated operational cur	DC21A			
	DCZTA	48V	Α	125
		60V	A	80
		110V	A	10
		220V	A	1.2
	DC23A (poles in series)	220 V		1.2
	BOZON (poids in series)	24V	Α	125 (1)
		48V	A	125 (1)
		60V	A	125 (2)
		110V	A	50 (3)
		220V	A	20 (4)
	DC13	2201		20 (1)
	5010	24V	Α	125
		48V	A	100
		60V	A	50
		110V	A	4
Power dissipation		1100	W	6.3
Mechanical features			V V	0.0
Terminals screw				M2X5
Tightening torque for t	terminals may		Nm	2
Conductor size	de IIIIII ais III ax		INIII	
Conductor size	AWC Bigid cable			
	AWG - Rigid cable	min	AWG	14
			AWG	1/0
	AWG - Flexible cable	Max	AVVG	1/0
	AWG - Flexible cable		AWG	4.4
		min Mov		14
	Conductor size (IEC). Flouible coble	Max	AWG	1/0
	Conductor size (IEC) - Flexible cable			0.5
		min Max	mm² mm²	2.5 50
	Conductor size (IFC) Digid coble	IVIAX	111111	
	Conductor size (IEC) - Rigid cable	min	mama <sup>2</sup>	0 F
		min Max	mm² mm²	2.5 50
Mechanical life		IVIAX		
UL technical data			cycles	1X10 <sup>6</sup>
	t on line central			
Motor power for direct				
	for three-phase motor	4201/	ШΡ	15
		120V	HP	15
		240V 480V	HP	25 50
			HP	50
	for single phase mater	600V	HP	40
	for single-phase motor	40017	1.10	_
		120V	HP	5
A malai a mata a a madisti a ma		240V	HP	15
Ambient conditions				
Temperature				
	Operating temperature		2.0	0.5
		min	°C	-25
	-	max	°C	+55
	Storage temperature			
		-	^ ~	40
		min	°C	-40

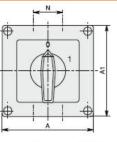


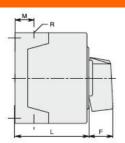
ENCLOSED ROTARY CAM SWITCH 7GN SERIES, 3-PHASE MOTOR REVERSING SWITCH WITH SPRING RETURN 125A IN PLASTIC ENCLOSURE 180X254MM WITH RED/YELLOW HANDLE

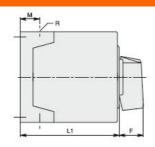
max	°C	+70
-----	----	-----

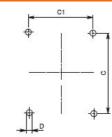
Resistance & Protection	
Frontal IP degree	IP65
Terminals IP degree	IP00

# Dimensions



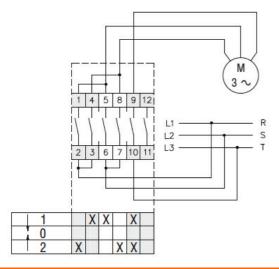






Series En	Enclosure	Number o	f elements	Dimensions								Cable	Protection		
	size	L	L1	Α	A1	C	C1	D	F	M	N	L	L1	entry	degree
7GN12	75x75	1-2	3 - 4												
7GN20	1	1-2	3 - 4	75	75	50	64	4.5	19	14	28	57.5	79.8	4xPG13.5	IP65
7GN25	1	1	2-3												
7GN12	90x90	1-3	4 - 6												
7GN20		1-3	4 - 6				00000			180000				2007.075340.004.000000	
7GN25		1-2	3 - 4	90	90	79	63	4.5	25	19	30	71.3	98.3	4xPG16	IP65
7GN32	1	1-2	3 - 4			3,593		1.00.000		31-3-4		0.00000000		31-10-2000000	200000000
7GN40		1	2-3												
7GN12	110x110	1-4	5 - 8												
7GN20	2001.00.500.000.000	1-4	5 - 8												
7GN25	1	1-3	4 - 5	440	440	00.4	83	4.5	32	21	20.5	05.5	1105	40004	IDOC
7GN32	1	1-3	4 - 5	110	110	98.4	83	4.5	32	21	39.5	85.5	119.5	4xPG21	IP65
7GN40	1	1-2	3-5												
7GN63	1	1-2	3 - 4												
7GN32	125x175	1 - 3	4 - 5												
7GN40	200000000000000000000000000000000000000	1 - 2	3 - 4	105	175	140	110		32	21	68	040	440.0	4xPG21	IDCE
7GN63	1	1 - 2	3 - 4	125	175	146	112	5.5	32	21	80	84.3	118.3	2xPG11	IP65
7GN125		1	2												
7GN32	180x254	1-5	6-8												
7GN40		1 - 4	5 - 7	100	054	100	100		32	35	76	101	175	4xPG29	IDec
7GN63	1	1 - 3	4 - 6	180	254	120	190	5.5	32	35	76	121	175	2xPG11	IP65
7GN125	i	1-2	3 - 4												

### Wiring diagrams



#### Certifications and compliance

Compliance

IEC/EN/BS 60947-1

IEC/EN/BS 60947-3

IEC/EN/BS 60947-5-1

## Certificates



#### 7GN12526P25

ENCLOSED ROTARY CAM SWITCH 7GN SERIES, 3-PHASE MOTOR REVERSING SWITCH WITH SPRING RETURN 125A IN PLASTIC ENCLOSURE 180X254MM WITH RED/YELLOW HANDLE

EAC

ETIM classification

ETIM 8.0

7GN12526P25

EC001029 -Selector switch, complete