



ENCLOSED ROTARY CAM SWITCH 7GN SERIES, MULTI-STEP 1-2-3-4-5, 1 POLE 125A IN PLASTIC ENCLOSURE 180X254MM WITH BLACK HANDLE

Product designation				Enclosed rotary
-				cam switch
Product type designati				7GN125
General characteristics Switching diagram	5			110 - Multi-step 0-1-2-3-4-5 1 pole
N° of elements				3
				P - Plastic
Mounting form				enclosure with black handle
Contact characteristics				
Rated insulation voltag	je Ui			
		IEC/EN	V	690
		UL/CSA	V	600
Rated impulse withstar			kV	6
Conventional free air th	nermal current Ith			
		IEC/EN	Α	125
		UL/CSA	Α	130
Rated operational volta			V	690
Rated operational imp			kV	6
Maximum fuse size for	short-circuit protection In (gG)			
		10kA	Α	125
		15kA	Α	100
		25kA	Α	100
		50kA	Α	100
		63kA	A	100
Rated short time curre	nt Icw	4		0400
On an alternative state of		1s	kA	2100
Conductivity	IEC/ENI			10/5 mA/V
Operational current le	AC1/AC21A			
	ACT/ACZTA		Α	125
	AC15			125
	A013	110V	Α	40
		220/230V	A	28
		380/400V	A	15
		660/690V	Α	5
Rated operational pow	ver in AC	230,000 1		
	Three-phase AC-3			
		220/230V	kW	18.5
		380/440V	kW	37
		500/690V	kW	33
	Single-phase AC-3			
	- '	110V	kW	5
		220/230V	kW	11
	. <u></u>	380/440V	kW	15
	Three-phase AC23A			
		220/230V	kW	30
		380/440V	kW	45
		500/690V	kW	37
	Single-phase AC23A			
		110V	kW	5
		220/230V	kW	11



ENCLOSED ROTARY CAM SWITCH 7GN SERIES, MULTI-STEP 1-2-3-4-5, 1 POLE 125A IN PLASTIC ENCLOSURE 180X254MM WITH BLACK HANDLE

		380/440V	kW	15
Rated operational cur				
	DC21A			
		48V	Α	125
		60V	A	80
		110V	A	10
	DOGGA (malan in narian)	220V	A	1.2
	DC23A (poles in series)	24V	۸	10F (1)
		24 V 48 V	A A	125 (1) 125 (2)
		60V	A	125 (2)
		110V	A	50 (3)
		220V	A	20 (4)
	DC13			20 (1)
	2010	24V	Α	125
		48V	A	100
		60V	Α	50
		110V	Α	4
Power dissipation			W	6.3
Mechanical features				
Terminals screw				M2X5
Tightening torque for	terminals max		Nm	2
Conductor size				
	AWG - Rigid cable			
		min	AWG	14
		Max	AWG	1/0
	AWG - Flexible cable			
		min	AWG	14
		Max	AWG	1/0
	Conductor size (IEC) - Flexible cable			
		min	mm²	2.5
		Max	mm²	50
	Conductor size (IEC) - Rigid cable		2	
		min	mm²	2.5
Manhaniantiifa		Max	mm²	50
Mechanical life			cycles	1X10 ⁶
UL technical data	t on line central			
Motor power for direct	for three-phase motor			
	ioi tiliee-pilase motol	120V	HP	15
		240V	HP	25
		480V	HP	50
		600V	HP	40
	for single-phase motor			<u> </u>
	3 1	120V	HP	5
		240V	HP	15
Ambient conditions				
Temperature				
	Operating temperature			
		min	°C	-25
		max	°C	+55
	Storage temperature			
		min	°C	-40
		max	°C	+70

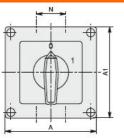
ENERGY AND AUTOMATION

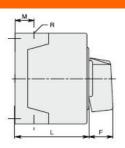
ENCLOSED ROTARY CAM SWITCH 7GN SERIES, MULTI-STEP 1-2-3-4-5, 1 POLE 125A IN PLASTIC ENCLOSURE 180X254MM WITH BLACK HANDLE

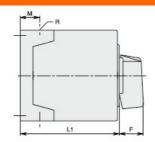
Resistance & Protection

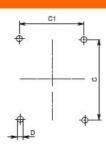
Frontal IP degree IP65
Terminals IP degree IP00

Dimensions



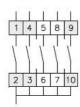






Series	Enclosure size	Number o	f elements	Dimensions							Cable	Protection			
Selles		L	L1	Α	A1	С	C1	D	F	M	N	L	L1	entry	degree
7GN12	75x75	1-2	3 - 4												
7GN20		1-2	3 - 4	75	75	50	64	4.5	19	14	28	57.5	79.8	4xPG13.5	IP65
7GN25		1	2-3												
7GN12	90x90	1-3	4 - 6												
7GN20		1-3	4 - 6	2000	1000	0000	10000	1000000	45254	10000	4500		1000000	200 12 12 12 12 12 12 12	100000000000000000000000000000000000000
7GN25		1-2	3 - 4	90	90	79	63	4.5	25	19	30	71.3	98.3	4xPG16	IP65
7GN32		1 - 2	3 - 4												
7GN40		1	2-3												
7GN12	110x110	1-4	5 - 8												
7GN20		1-4	5 - 8												
7GN25		1-3	4 - 5	110	110	98.4	83	4.5	32	21	39.5	85.5	119.5	4xPG21	IP65
7GN32		1-3	4 - 5	110	110	30.4	- 00	4.5	02	"	00.0	00.0	113.5	TAIGET	11 00
7GN40		1-2	3 - 5												
7GN63		1-2	3 - 4												
7GN32	125x175	1 - 3	4 - 5												***
7GN40		1-2	3 - 4	125	175	146	112	5.5	32	21	68	84.3	118.3	4xPG21	IP65
7GN63		1 - 2	3 - 4	120	170	140	1112	0.0	OL.		"	04.0	110.0	2xPG11	11 00
7GN125		1	2												
7GN32	180x254	1 - 5	6-8												
7GN40	1	1 - 4	5 - 7	180	254	120	190	5.5	32	35	76	121	175	4xPG29	IP65
7GN63		1 - 3	4 - 6	,50	234	.20	.50	0.0	J.	50		,21		2xPG11	30
7GN125		1 - 2	3 - 4												

Wiring diagrams



0					
1	X			7 0	
2			Χ		
3		1: 0			X
4		X			
5				Χ	
			110)	

Certifications and compliance

Compliance

IEC/EN/BS 60947-1 IEC/EN/BS 60947-3

IEC/EN/BS 60947-5-1

Certificates

EAC

ETIM classification



7GN125110P

ENCLOSED ROTARY CAM SWITCH 7GN SERIES, MULTI-STEP 1-2-3-4-5, 1 POLE 125A IN PLASTIC ENCLOSURE 180X254MM WITH BLACK HANDLE

ETIM 8.0

EC001029 -Selector switch, complete