



ENCLOSED ROTARY CAM SWITCH 7GN SERIES, 1-PHASE MOTOR REVERSING SWITCH WITH SPRING RETURN 16A IN PLASTIC ENCLOSURE 90X90MM WITH RED/YELLOW HANDLE

Product designation			Enclosed rotary cam switch
Product type designation General characteristics			7GN12
Switching diagram			25 - 1-phase motor reversing switch with spring return
N° of elements			2
Mounting form			P25 - Plastic enclosure with red/yellow handle
Contact characteristics			
Rated insulation voltage Ui	150/51		
	IEC/EN	V V	690 600
Rated impulse withstand voltage Uimp	UL/CSA	kV	6
Conventional free air thermal current Ith		ΚV	0
Conventional free all thermal earrent far	IEC/EN	Α	16
	UL/CSA	Α	15
Rated operational voltage		V	480
Rated operational impulse voltage		kV	4
Maximum fuse size for short-circuit protection In (gG)			
	10kA	Α	16
	15kA	A	10
Rated short time current Icw	25kA	Α	10
Rated short time current icw	1s	kA	200
Conductivity	13	NA.	10/5 mA/V
Operational current le IEC/EN			10/0 11// 0
AC1/AC21A			
		Α	16
AC15			
	110V	Α	10
	220/230V	Α	8
	380/400V	A	4
Rated operational power in AC	660/690V	Α	1.5
Three-phase AC-3			
Tilloo phaoo 7.0 0	220/230V	kW	2.5
	380/440V	kW	4
	500/690V	kW	5.5
Single-phase AC-3			
	110V	kW	0.8
	220/230V	kW	1.5
Three phase AC22A	380/440V	kW	2.2
Three-phase AC23A	220/230V	kW	3
	380/440V	kW	5.5
	500/690V	kW	7.5
Single-phase AC23A			
- ·	110V	kW	0.8
	220/230V	kW	1.7
	380/440V	kW	3



ENCLOSED ROTARY CAM SWITCH 7GN SERIES, 1-PHASE MOTOR REVERSING SWITCH WITH SPRING RETURN 16A IN PLASTIC ENCLOSURE 90X90MM WITH RED/YELLOW HANDLE

Rated operational cu				
	DC21A			
		48V	Α	12
		60V	A	12
		110V	A	4
		220V	Α	0.6
		440V	Α	0.25
	DC23A (poles in series)			
		24V	Α	10 (1)
		48V	Α	10 (2)
		60V	Α	10 (3)
		110V	Α	5 (3)
		220V	Α	5 (4)
	DC13			
		24V	Α	12
		48V	A	10
		60V	A	8
		110V	A	1
		220V	A	0.4
5		440V	Α	0.15
Power dissipation			W	0.8
Mechanical features				140
Terminals screw				M3
Fightening torque fo	r terminals max		Nm	0.5
Conductor size				
	AWG - Rigid cable	_		
		min	AWG	20
		Max	AWG	12
	AWG - Flexible cable	_		
		min	AWG	20
		Max	AWG	14
	Conductor size (IEC) - Flexible cable		2	0.5
		min	mm²	0.5
	0 1 (50) 5(1)	Max	mm²	2.5
	Conductor size (IEC) - Rigid cable			0.5
		min	mm²	0.5
Marilian Productive		Max	mm²	2.5
Mechanical life			cycles	3x10 ⁶
JL technical data	set an line control			
Motor power for dire				
	for three-phase motor	4001/	110	4 5
		120V	HP	1.5
	fan skanla alaga e e e e	240V	HP	3
	for single-phase motor	4001/	LID.	0.5
		120V 240V	HP HP	0.5
		7401/	ᆸ	1
\mhiont conditions		Z-10 V	1 11	
		240 (111	
		2401	111	
Ambient conditions Temperature	Operating temperature			25
	Operating temperature	min	°C	-25
				-25 +55
	Operating temperature Storage temperature	min max	°C °C	+55
		min	°C	



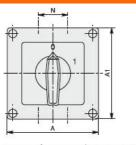
ENERGY AND AUTOMATION

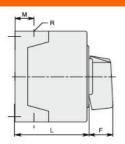
ENCLOSED ROTARY CAM SWITCH 7GN SERIES, 1-PHASE MOTOR REVERSING SWITCH WITH SPRING RETURN 16A IN PLASTIC ENCLOSURE 90X90MM WITH RED/YELLOW HANDLE

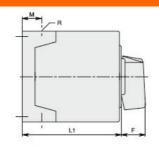
Resistance & Protection

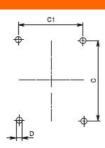
Frontal IP degree IP65
Terminals IP degree IP00

Dimensions



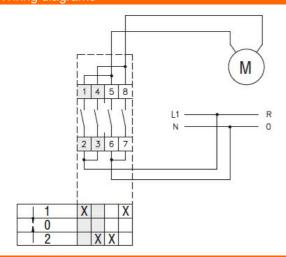






Series	Enclosure size	Number o	f elements Dimensions						Cable	Protection					
		L	L1	Α	A1	C	C1	D	F	M	N	L	L1	entry	degree
7GN12	75x75	1-2	3 - 4												
7GN20		1 - 2	3 - 4	75	75	50	64	4.5	19	14	28	57.5	79.8	4xPG13.5	IP65
7GN25		1	2-3												
7GN12	90x90	1 - 3	4 - 6												
7GN20		1-3	4 - 6	8204	30000	555	152.55	9807030	45214	1500.50	5223		0.000	800 00000000000000000000000000000000000	10000000
7GN25		1-2	3 - 4	90	90	79	63	4.5	25	19	30	71.3	98.3	4xPG16	IP65
7GN32		1-2	3 - 4												
7GN40		1	2-3												
7GN12	110x110	1-4	5 - 8												
7GN20		1-4	5 - 8												
7GN25	1	1-3	4 - 5	110	110	98.4	83	4.5	32	21	39.5	85.5	119.5	4xPG21	IP65
7GN32	1	1-3	4 - 5	110	110	30.4	"	4.0	02		00.0	00.0	110.0	TAI GET	11 00
7GN40		1-2	3 - 5												
7GN63		1-2	3 - 4												
7GN32	125x175	1-3	4 - 5												
7GN40		1-2	3 - 4	125	175	146	112	5.5	32	21	68	84.3	118.3	4xPG21	IP65
7GN63	1	1 - 2	3 - 4	120	170	140	112	0.0	02		00	04.0	110.0	2xPG11	11 00
7GN125		1	2												
7GN32	180x254	1 - 5	6-8												
7GN40	1	1 - 4	5 - 7	180	254	120	190	5.5	32	35	76	121	175	4xPG29	IP65
7GN63		1 - 3	4 - 6	.50	234	1.20		0.0	J.	"		,21		2xPG11	
7GN125		1-2	3 - 4	4											

Wiring diagrams



Certifications and compliance

Compliance

IEC/EN/BS 60947-1

IEC/EN/BS 60947-3

IEC/EN/BS 60947-5-1

Certificates

EAC

ETIM classification



7GN1225P25

ENCLOSED ROTARY CAM SWITCH 7GN SERIES, 1-PHASE MOTOR REVERSING SWITCH WITH SPRING RETURN 16A IN PLASTIC ENCLOSURE 90X90MM WITH RED/YELLOW HANDLE

ETIM 8.0

EC001029 -Selector switch, complete