



ROTARY CAM SWITCH 7GN SERIES, MULTI-STEP 0-1-2-3, 3 POLES 16A, FOR SNAP ON FRONT MOUNTING WITH BLACK HANDLE FOR HOLE Ø22MM FIXING, FRONT PLATE 48X48MM

Product designation			Rotary cam
-			switches 7GN12
Product type designation  General characteristics			7GN12
Switching diagram			136 - Multi-step 0-1-2-3 3 poles
N° of elements			5
Mounting form			U47 - Snap on fron mounting with black handle for hole diam. 22mm finxing
Contact characteristics			
Rated insulation voltage Ui	IEC/EN	V	690
	UL/CSA	V	600
Rated impulse withstand voltage Uimp	02,007.	kV	6
Conventional free air thermal current Ith			
	IEC/EN	Α	16
	UL/CSA	Α	15
Rated operational voltage		V	480
Rated operational impulse voltage		kV	4
Maximum fuse size for short-circuit protection In (gG)	10kA	Α	16
	15kA	A	10
	25kA	Α	10
Rated short time current Icw			
	1s	kA	200
Conductivity			10/5 mA/V
Operational current le IEC/EN			
AC1/AC21A		۸	16
AC15		A	16
A013	110V	Α	10
	220/230V	Α	8
	380/400V	Α	4
	660/690V	Α	1.5
Rated operational power in AC			
Three-phase AC-3	000/0001	1,147	0.5
	220/230V 380/440V	kW kW	2.5 4
	500/690V	kW	5.5
Single-phase AC-3	300,000 V		
<b>U</b> 1	110V	kW	0.8
	220/230V	kW	1.5
<del></del>	380/440V	kW	2.2
Three-phase AC23A	000/0001/	1.3.67	0
	220/230V 380/440V	kW kW	3 5.5
	380/440V 500/690V	kW	5.5 7.5
Single-phase AC23A	300/030 V	17.4.4	1.0
<del></del>	110V	kW	0.8
	220/230V	kW	1.7
	380/440V	kW	3





7GN12136U47

ROTARY CAM SWITCH 7GN SERIES, MULTI-STEP 0-1-2-3, 3 POLES 16A, FOR SNAP ON FRONT MOUNTING WITH BLACK HANDLE FOR HOLE Ø22MM FIXING, FRONT PLATE 48X48MM

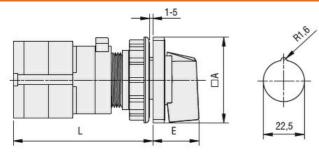
Rated operational cu				
	DC21A			
		48V	Α	12
		60V	A	12
		110V	A	4
		220V	Α	0.6
		440V	Α	0.25
	DC23A (poles in series)			
		24V	Α	10 (1)
		48V	Α	10 (2)
		60V	Α	10 (3)
		110V	Α	5 (3)
		220V	Α	5 (4)
	DC13			
		24V	Α	12
		48V	A	10
		60V	A	8
		110V	A	1
		220V	A	0.4
5		440V	Α	0.15
Power dissipation			W	0.8
Mechanical features				140
Terminals screw				M3
Fightening torque fo	r terminals max		Nm	0.5
Conductor size				
	AWG - Rigid cable	_		
		min	AWG	20
		Max	AWG	12
	AWG - Flexible cable	_		
		min	AWG	20
		Max	AWG	14
	Conductor size (IEC) - Flexible cable		2	0.5
		min	mm²	0.5
	0 1 (50) 5(1)	Max	mm²	2.5
	Conductor size (IEC) - Rigid cable			0.5
		min	mm²	0.5
Marilian Productive		Max	mm²	2.5
Mechanical life			cycles	3x10 <sup>6</sup>
JL technical data	set an line control			
Motor power for dire				
	for three-phase motor	4001/	110	4 5
		120V	HP	1.5
	fan skanla alaga e e e e	240V	HP	3
	for single-phase motor	4001/	LID.	0.5
		120V 240V	HP HP	0.5
		7401/	ᆸ	1
\mhiont conditions		Z-10 V	1 11	
		240 (	111	
		2401	111	
Ambient conditions Temperature	Operating temperature			25
	Operating temperature	min	°C	-25
				-25 +55
	Operating temperature  Storage temperature	min max	°C °C	+55
		min	°C	



ROTARY CAM SWITCH 7GN SERIES, MULTI-STEP 0-1-2-3, 3 POLES 16A, FOR SNAP ON FRONT MOUNTING WITH BLACK HANDLE FOR HOLE Ø22MM FIXING, FRONT PLATE 48X48MM

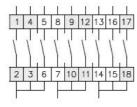
## Resistance & Protection Frontal IP degree IP40 Terminals IP degree IP00

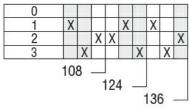
## **Dimensions**



Series	Dimensions		L			
	□A	Е	1	2	3	8
7GN12	48	26.5	58	67.7	77.4	125.9
7GN20	48	26.5	58	67.7	77.4	125.9
7GN25	48	26.5	62.4	76	89.6	157.6

## Wiring diagrams





## Certifications and compliance

Compliance

CSA C22.2 n° 14

IEC/EN/BS 60947-1

IEC/EN/BS 60947-3

IEC/EN/BS 60947-5-1

UL60947-4-1

Certificates

cCSAus

EAC

UL

ETIM classification

ETIM 8.0

EC001029 -Selector switch, complete