



ROTARY CAM SWITCH 7GN SERIES, MULTI-STEP 0-1-2-3, 3 POLES 16A, FOR REAR MOUNTING WITH BLACK HANDLE, FRONT PLATE 48X48MM

Product designation			Rotary cam switches
Product type designation			7GN12
General characteristics			
Switching diagram			136 - Multi-step 0-1-2-3 3 poles
N° of elements			5
Mounting form			O - Rear mounting with black handle
Contact characteristics			Didok Hariaro
Rated insulation voltage Ui			
	IEC/EN	V	690
	UL/CSA	V	600
Rated impulse withstand voltage Uimp		kV	6
Conventional free air thermal current Ith			
	IEC/EN	Α	16
	UL/CSA	A	15
Rated operational voltage		V	480
Rated operational impulse voltage		kV	4
Maximum fuse size for short-circuit protection In (gG)	401-4	Δ.	4.0
	10kA 15kA	A A	16 10
	25kA	A	10
Rated short time current lcw	Zolu t		10
Trained Strott limb Surroll for	1s	kA	200
Conductivity	``		10/5 mA/V
Operational current le IEC/EN			
AC1/AC21A			
		Α	16
AC15			
	110V	Α	10
	220/230V	Α	8
	380/400V	Α	4
	660/690V	Α	1.5
Rated operational power in AC			
Three-phase AC-3	000/0001	[21.6.1	2.5
	220/230V 380/440V	kW kW	2.5 4
	500/440V 500/690V	kW	5.5
Single-phase AC-3	300/030 V	KVV	3.3
olligic phase 70-5	110V	kW	0.8
	220/230V	kW	1.5
	380/440V	kW	2.2
Three-phase AC23A			
·	220/230V	kW	3
	380/440V	kW	5.5
	500/690V	kW	7.5
Single-phase AC23A		_	
	110V	kW	0.8
	220/230V	kW	1.7
Rated operational current in DC	380/440V	kW	3





ROTARY CAM SWITCH 7GN SERIES, MULTI-STEP 0-1-2-3, 3 POLES 16A, FOR REAR MOUNTING WITH BLACK HANDLE, FRONT PLATE 48X48MM

	DC21A			
	50217	48V	Α	12
		60V	Α	12
		110V	Α	4
		220V	Α	0.6
		440V	A	0.25
	DC23A (poles in series)		- , ,	0.20
	2026/1 (polos III dollos)	24V	Α	10 (1)
		48V	A	10 (2)
		60V	A	10 (2)
		110V	A	5 (3)
		220V	A	5 (4)
	DC13	2201		0 (1)
	2010	24V	Α	12
		48V	A	10
		60V	A	8
		110V	A	1
		220V	A	0.4
		440V	A	0.4
Dower dissination		440 V	A	
Power dissipation Mechanical features			VV	0.8
				MO
Terminals screw			NI	M3
Tightening torque for to	erminals max		Nm	0.5
Conductor size				
	AWG - Rigid cable			
		min	AWG	20
		Max	AWG	12
	AWG - Flexible cable			
		min	AWG	20
		Max	AWG	14
	Conductor size (IEC) - Flexible cable			
		min	mm²	0.5
		Max	mm²	2.5
	Conductor size (IEC) - Rigid cable			
		min	mm²	0.5
		Max	mm²	2.5
Mechanical life			cycles	3x10 ⁶
UL technical data				
Motor power for direct-	-on-line control			
	for three-phase motor			
		120V	HP	1.5
		240V	HP	3
	for single-phase motor			
		120V	HP	0.5
		240V	HP	1
Ambient conditions				
Temperature				
-	Operating temperature			
		min	°C	-25
		max	°C	+55
	Storage temperature			
	 	min	°C	-40
		max	°C	+70
Resistance & Protection	on	max		
- TOTO OF TOTO OF TOTO OF TOTO				

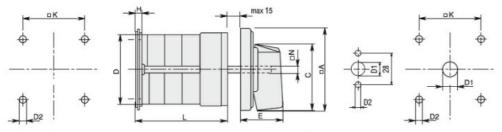


ROTARY CAM SWITCH 7GN SERIES, MULTI-STEP 0-1-2-3, 3 POLES 16A, FOR REAR MOUNTING WITH BLACK HANDLE, FRONT PLATE 48X48MM

Frontal IP degree IP40

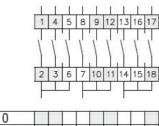
Terminals IP degree IP00

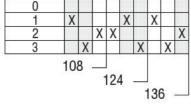
Dimensions



Series	Dimensions							L Number of elements												
Series	□A	С	ØD	ØD2	Е	H	□K	□N	1	2	3	4	5	6	7	8	9	10	11	12
7GN12	48	39.5	39	5	26.5	5	36	6	38.1	47.8	57.5	67.2	76.9	86.6	96.3	106	115.7	125.4	135.1	144.8
7GN20	48	39.5	39	5	26.5	5	36	6	38.1	47.8	57.5	67.2	76.9	86.6	96.3	106	115.7	125.4	135.1	144.8
7GN25	48	39.5	43	5	26.5	5	36	6	42.5	56.1	69.7	83.3	96.9	110.5	124.1	137.7	151.3	164.9	178.5	192.1
7GN32	65	53	58	5	34.5	5.5	48	7	48.5	63.6	78.7	93.8	108.9	124	139.1	154.2	169.3	184.4	199.5	214.6
7GN40	65	53	58	5	34.5	5.5	48	7	48.5	63.6	78.7	93.8	108.9	124	139.1	154.2	169.3	184.4	199.5	214.6
7GN63	65	53	62	6	34.5	7.5	68	7	53.3	71.4	89.5	107.6	125.7	143.8	161.9	180	198.1	216.2	234.3	252.4
7GN125	90	70.5	86	6	41.4	7.5	68	9	74.8	103.9	133	162.1	191.2	220.3	249.4	278.5	307.6	336.7	365.8	394.9

Wiring diagrams





Certifications and compliance

Compliance

CSA C22.2 n° 14

IEC/EN/BS 60947-1

IEC/EN/BS 60947-3

IEC/EN/BS 60947-5-1

UL60947-4-1

Certificates

cCSAus

EAC

UL

ETIM classification

ETIM 8.0

EC001029 -Selector switch, complete