



ENCLOSED ROTARY CAM SWITCH 7GN SERIES, 3-PHASE MOTOR REVERSING SWITCH 16A IN PLASTIC ENCLOSURE 90X90MM WITH RED/YELLOW HANDLE

Product designation				Enclosed rotary	
_		cam switch			
Product type designation General characteristics				7GN12	
Switching diagram			11 - 3-phase motor reversing switch		
N° of elements				3	
Mounting form				P25 - Plastic enclosure with red/yellow handle	
Contact characteristics					
Rated insulation voltage	e Ui				
		IEC/EN	V	690	
		UL/CSA	V	600	
Rated impulse withstan			kV	6	
Conventional free air th	ermal current Ith		_		
		IEC/EN	Α	16	
		UL/CSA	A	15	
Rated operational volta			V	480	
Rated operational impu			kV	4	
Maximum fuse size for	short-circuit protection In (gG)	401.4	•	4.0	
		10kA	A	16	
		15kA	A	10	
D		25kA	Α	10	
Rated short time currer	nt ICW	4 -	1. 0	000	
On an allocationities		1s	kA	200	
Conductivity	FO/FN			10/5 mA/V	
Operational current le I	AC1/AC21A				
	ACT/ACZTA		Α	16	
	AC15			10	
	AC15	110V	Α	10	
		220/230V	A	8	
		380/400V	A	4	
		660/690V	Α	1.5	
Rated operational power	er in AC	000/0001	,,		
	Three-phase AC-3				
		220/230V	kW	2.5	
		380/440V	kW	4	
		500/690V	kW	5.5	
	Single-phase AC-3			_	
	9 1	110V	kW	0.8	
		220/230V	kW	1.5	
		380/440V	kW	2.2	
	Three-phase AC23A				
		220/230V	kW	3	
		380/440V	kW	5.5	
		500/690V	kW	7.5	
	Single-phase AC23A				
		110V	kW	0.8	
		220/230V	kW	1.7	
		380/440V	kW	3	
Rated operational curre	ent in DC				





ENCLOSED ROTARY CAM SWITCH 7GN SERIES, 3-PHASE MOTOR REVERSING SWITCH 16A IN PLASTIC ENCLOSURE 90X90MM WITH RED/YELLOW HANDLE

	DC21A			
	DOZIA	48V	Α	12
		60V	A	12
		110V	A	4
		220V	A	0.6
		440V	A	0.25
	DC23A (poles in series)	440 V	^	0.25
	DOZSA (poles in series)	24V	Α	10 (1)
		48V		
			A	10 (2)
		60V	A	10 (3)
		110V	A	5 (3)
	DC42	220V	Α	5 (4)
	DC13	24)/	۸	40
		24V	A	12
		48V	A	10
		60V	Α	8
		110V	Α	1
		220V	Α	0.4
		440V	Α	0.15
Power dissipation			W	0.8
Mechanical features				110
Terminals screw				M3
Tightening torque for to	erminals max		Nm	0.5
Conductor size				
	AWG - Rigid cable			
		min	AWG	20
		Max	AWG	12
	AWG - Flexible cable			
		min	AWG	20
		Max	AWG	14
	Conductor size (IEC) - Flexible cable			
		min	mm²	0.5
		Max	mm²	2.5
	Conductor size (IEC) - Rigid cable			_
		min	mm²	0.5
		Max	mm²	2.5
Mechanical life			cycles	3x10 ⁶
UL technical data				
Motor power for direct-	-on-line control			
	for three-phase motor			
		120V	HP	1.5
		240V	HP	3
	for single-phase motor			
		120V	HP	0.5
		240V	HP	1
Ambient conditions				
Temperature				
	Operating temperature			
		min	°C	-25
		max	°C	+55
	Storage temperature			
		min	°C	-40
		min max	°C	-40 +70
Resistance & Protection				



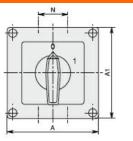
ENERGY AND AUTOMATION

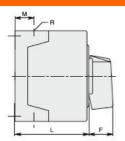
ENCLOSED ROTARY CAM SWITCH 7GN SERIES, 3-PHASE MOTOR REVERSING SWITCH 16A IN PLASTIC ENCLOSURE 90X90MM WITH RED/YELLOW HANDLE

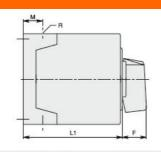
Frontal IP degree IP65

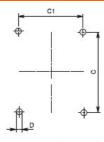
Terminals IP degree IP00

Dimensions



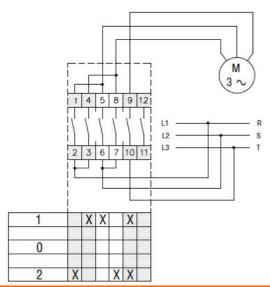






Series	Enclosure size	Number o	f elements	Dimensions								Cable	Protection		
		L	L1	Α	A1	C	C1	D	F	M	N	L	L1	entry	degree
7GN12	75x75	1-2	3 - 4												
7GN20		1-2	3 - 4	75	75	50	64	4.5	19	14	28	57.5	79.8	4xPG13.5	IP65
7GN25		1	2-3												
7GN12	90x90	1-3	4 - 6												
7GN20]	1-3	4 - 6	0.000		0.00	100000	10000000	2000	100000				200000000000000000000000000000000000000	100000000000000000000000000000000000000
7GN25		1-2	3 - 4	90	90	79	63	4.5	25	19	30	71.3	98.3	4xPG16	IP65
7GN32]	1 - 2	3 - 4							337.55					31-30-34-17
7GN40		1	2-3												
7GN12	110x110	1 - 4	5 - 8												
7GN20		1 - 4	5 - 8												
7GN25		1-3	4 - 5	110	110	98.4	83	4.5	32	21	39.5	85.5	119.5	4xPG21	IP65
7GN32		1-3	4 - 5	110	110	30.4	00	4.5	32	21	39.3	00.0	119.5	47.5021	11.00
7GN40		1-2	3 - 5												
7GN63		1-2	3 - 4												
7GN32	125x175	1 - 3	4 - 5												191
7GN40		1 - 2	3 - 4	125	175	146	112	5.5	32	21	68	84.3	118.3	4xPG21	IP65
7GN63		1 - 2	3 - 4	123	173	140	112	0.0	32	21	00	04.0	110.5	2xPG11	11 00
7GN125		1	2												
7GN32	180x254	1 - 5	6 - 8												
7GN40	1	1 - 4	5 - 7	180	254	120	190	5.5	32	35	76	121	175	4xPG29	IP65
7GN63]	1 - 3	4 - 6	100	234	120	130	0.0	02	33	,,,	121	1/3	2xPG11	11 00
7GN125		1-2	3 - 4												

Wiring diagrams



Certifications and compliance

Compliance

IEC/EN/BS 60947-1

IEC/EN/BS 60947-3

IEC/EN/BS 60947-5-1

Certificates

EAC





ENCLOSED ROTARY CAM SWITCH 7GN SERIES, 3-PHASE MOTOR REVERSING SWITCH 16A IN PLASTIC ENCLOSURE 90X90MM WITH RED/YELLOW HANDLE

ETIM classification

ETIM 8.0

EC001029 -Selector switch, complete