

electric ENCLOSED ROTARY CAM SWITCH 7GN SERIES, ON-OFF SWITCH 3 POLES 16A IN PLASTIC **ENCLOSURE 75X75MM WITH BLACK HANDLE ENERGY AND AUTOMATION**

Product designation			Enclosed rotary cam switch
Product type designation			7GN12
General characteristics			7 01112
Switching diagram			07 - ON/OFF switch 3 poles
N° of elements			2
Mounting form			P - Plastic enclosure with black handle
Contact characteristics			Didok Hariaro
Rated insulation voltage Ui			
	IEC/EN	V	690
	UL/CSA	V	600
Rated impulse withstand voltage Uimp		kV	6
Conventional free air thermal current Ith			
	IEC/EN	Α	16
	UL/CSA	A	15
Rated operational voltage		V	480
Rated operational impulse voltage		kV	4
Maximum fuse size for short-circuit protection In (gG)	401-4	Δ.	4.0
	10kA 15kA	A A	16 10
	25kA	A	10
Rated short time current Icw	20171		10
Traiba diloit amb dariont low	1s	kA	200
Conductivity			10/5 mA/V
Operational current le IEC/EN			
AC1/AC21A			
		Α	16
AC15			
	110V	Α	10
	220/230V	Α	8
	380/400V	Α	4
	660/690V	Α	1.5
Rated operational power in AC			
Three-phase AC-3	000/000	1 147	0.5
	220/230V	kW	2.5
	380/440V	kW	4
Single-phase AC-3	500/690V	kW	5.5
Single-phase AC-3	110V	kW	0.8
	220/230V	kW	1.5
	380/440V	kW	2.2
Three-phase AC23A	000/440 V	1000	2.2
711100 P11000 7102071	220/230V	kW	3
	380/440V	kW	5.5
	500/690V	kW	7.5
Single-phase AC23A			
	110V	kW	0.8
	220/230V	kW	1.7
	380/440V	kW	3



electric ENCLOSED ROTARY CAM SWITCH 7GN SERIES, ON-OFF SWITCH 3 POLES 16A IN PLASTIC **ENCLOSURE 75X75MM WITH BLACK HANDLE ENERGY AND AUTOMATION**

	DC21A			
	DOZIA	48V	Α	12
		60V	A	12
		110V	A	4
		220V	Α	0.6
		440V	Α	0.25
	DC23A (poles in series)			
	"	24V	Α	10 (1)
		48V	Α	10 (2)
		60V	Α	10 (3)
		110V	Α	5 (3)
		220V	Α	5 (4)
	DC13			
		24V	Α	12
		48V	Α	10
		60V	Α	8
		110V	Α	1
		220V	Α	0.4
		440V	Α	0.15
Power dissipation			W	0.8
Mechanical features				
Terminals screw				M3
Tightening torque for te	erminals max		Nm	0.5
Conductor size				
	AWG - Rigid cable			
		min	AWG	20
		Max	AWG	12
	AWG - Flexible cable			
		min	AWG	20
	0 1 1 (150) 51 11 11	Max	AWG	14
	Conductor size (IEC) - Flexible cable		2	o =
		min	mm²	0.5
	Conductor size (IEC) Divid coble	Max	mm²	2.5
	Conductor size (IEC) - Rigid cable	min	mm²	0.5
		min Mov	mm²	0.5
Mechanical life		Max	mm²	2.5 3x10 ⁶
UL technical data			cycles	3210
Motor power for direct-	on-line control			
motor power for direct	for three-phase motor			
		120V	HP	1.5
		240V	HP	3
	for single-phase motor			
	3.1	120V	HP	0.5
		240V	HP	1
Ambient conditions				
Temperature				
	Operating temperature			
		min	°C	-25
		max	°C	+55
	Storage temperature			
		min	°C	-40
		max	°C	+70
Resistance & Protection	on			

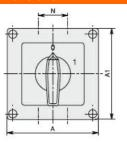
electric ENCLOSED ROTARY CAM SWITCH 7GN SERIES, ON-OFF SWITCH 3 POLES 16A IN PLASTIC ENCLOSURE 75X75MM WITH BLACK HANDLE

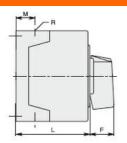
ENERGY AND AUTOMATION

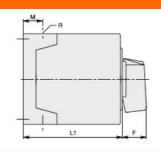
Frontal IP degree IP65

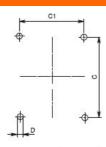
Terminals IP degree IP00

Dimensions



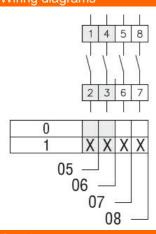






Series	Enclosure size	Number o	f elements	Dimensions								Cable	Protection		
		L	L1	Α	A1	C	C1	D	F	M	N	L	L1	entry	degree
7GN12	75x75	1-2	3 - 4												
7GN20		1-2	3 - 4	75	75	50	64	4.5	19	14	28	57.5	79.8	4xPG13.5	IP65
7GN25		1	2-3												
7GN12	90x90	1-3	4 - 6												
7GN20]	1-3	4 - 6	0.000		0.00	100000	10000000	2000	100000				200000000000000000000000000000000000000	100000000000000000000000000000000000000
7GN25		1-2	3 - 4	90	90	79	63	4.5	25	19	30	71.3	98.3	4xPG16	IP65
7GN32]	1 - 2	3 - 4							337.55					31-30-34-17
7GN40		1	2-3												
7GN12	110x110	1 - 4	5 - 8												
7GN20		1 - 4	5 - 8												
7GN25		1-3	4 - 5	110	110	98.4	83	4.5	32	21	39.5	85.5	119.5	4xPG21	IP65
7GN32		1-3	4 - 5	110	110	30.4	00	4.5	32	21	39.3	00.0	119.5	47.5021	11.00
7GN40		1-2	3 - 5												
7GN63		1-2	3 - 4												
7GN32	125x175	1 - 3	4 - 5												191
7GN40		1 - 2	3 - 4	125	175	146	112	5.5	32	21	68	84.3	118.3	4xPG21	IP65
7GN63		1 - 2	3 - 4	123	173	140	112	0.0	32	21	00	04.0	110.5	2xPG11	11 00
7GN125		1	2							,					
7GN32	180x254	1 - 5	6 - 8												
7GN40	1	1 - 4	5 - 7	180	254	120	190	5.5	32	35	76	121	175	4xPG29	IP65
7GN63]	1 - 3	4 - 6	100	234	120	130	0.0	02	33	,,,	121	1/3	2xPG11	11 00
7GN125		1-2	3 - 4												

Wiring diagrams



Certifications and compliance

Compliance

IEC/EN/BS 60947-1

IEC/EN/BS 60947-3

IEC/EN/BS 60947-5-1

Certificates

EAC

ETIM classification

ETIM 8.0

EC001029 -Selector switch, complete