



Product designation				Auxiliary contactor
Product type designat	ion			BG00
Contact characteristics				
Number of poles			Nr.	4
Rated insulation voltage		V	690	
Rated impulse withsta			kV	6
Operational frequency	•			
, ,		min	Hz	25
		max	Hz	400
IEC Conventional free		Α	10	
Protection fuse				
		gG (IEC)	Α	16
Tightening torque for t	erminals	<b>3</b> ( )		
		min	Nm	0.8
		max	Nm	1
		min	lbin	9
		max	lbin	9
Tightening torque for o	coil terminal			
		min	Nm	0.8
		max	Nm	1
		min	lbin	9
		max	lbin	9
Max number of wires simultaneously connectable			Nr.	2
Conductor section				
	AWG/Kcmil			
		max		12
	Flexible w/o lug conductor section			
		min	mm²	0.8
		max	mm²	2.5
	Flexible c/w lug conductor section			
		min	mm²	1.5
		max	mm²	2.5
	Flexible with insulated spade lug conductor section			
		min	mm²	1.5
		max	mm²	2.5
	tion according to IEC/EN 60529			IP20
Mechanical features				
Operating position				
		normal		Vertical plan
		allowable		±30°
Fixing				Screw / DIN rail
				35mm
Weight			g	200
Conductor section				



## AWG/kcmil conductor section

	AVVG/RCMII conductor section	max		12
Auxiliary contact charact	cteristics			
Thermal current Ith			Α	10
IEC/EN 60947-5-1 des	ignation			A600 - Q600
Operating current AC1	5			<del></del> ,
		230V	Α	3
		400V	Α	1.9
		500V	Α	1.4
Operating current DC1	2			
		110V	Α	2.9
Operating current DC1	3			
		24V	Α	2.9
		48V	Α	1.4
		60V	Α	1.2
		110V	Α	0.6
		125V	Α	0.55
		220V	Α	0.3
		600V	Α	0.1
Operations				
Mechanical life			cycles	20000000
Safety related data			,	
-	d according to EN/ISO 13489-1			
	Ğ	mechanical load	cycles	20000000
Mirror contats according	g to IEC/EN 609474-4-1			YES
EMC compatibility	g 10 1 c, c c c			YES
AC coil operating				. 20
Rated AC voltage at 50	)/60Hz		V	24
AC operating voltage	,,,,,,,,,,,,,,,,,,,,,,,,,,,,,,,,,,,,,,,			
in opening remage	of 50/60Hz coil powered at 50Hz			
	pick-up			
	ριοίτ αρ	min	%Us	75
		max	%Us	115
	drop-out	max	7003	110
	diop out	min	%Us	20
		max	%Us	55
	of 50/60Hz coil powered at 60Hz	max	7000	
	pick-up			
	ριοίς αρ	min	%Us	80
		max	%Us	115
	drop-out	max	7000	110
	GIOP OUL	min	%Us	20
		max	%Us	55
AC average coil consu	motion at 20°C	Παλ	7003	
, to avoidge our consu	of 50/60Hz coil powered at 50Hz			
	3. 33/33/12 33/1 powered at 30/12	in-rush	VA	30
		holding	VA VA	4
	of 50/60Hz coil powered at 60Hz	Holding	٧٨	<del>-1</del>
	or 50/00112 con powered at 00112	in-rush	VA	25
		holding	VA VA	3
	of 60Hz coil powered at 60Hz	noiding	VA	<u> </u>
	or our iz con powered at ounz	in-rush	VA	30
		holding	VA VA	4
			v.~\	<b>-</b>

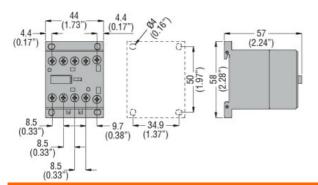


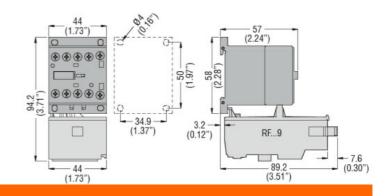
**ENERGY AND AUTOMATION** 

Dissinction at holding	. <20°C 50∐-			W	0.9
Dissipation at holding Max cycles frequency				VV	0.9
Mechanical operation				cycles/h	3600
				sycies/fi	3000
Operating times  Average time for Us of	pontrol				
Average time for US (	in AC				
	III AC	Closing NO			
		Closing NO	min	ms	12
			max	ms	21
		Opening NO	IIIax	1115	21
		Opening NO	min	ms	9
			max	ms	18
		Closing NC	IIIax	1115	10
		Closing NC	min	me	17
				ms	
		Opening NC	max	ms	26
		Opening NC	min	me	7
				ms	
	in DC		max	ms	17
	In DC	Clasina NO			
		Closing NO			40
			min	ms	18
		On anima NO	max	ms	25
		Opening NO			0
			min	ms	2
		Ola alia a NO	max	ms	3
		Closing NC	•.		0
			min	ms	3
		0 NO	max	ms	5
		Opening NC	•.		44
			min	ms	11
till control of the Late			max	ms	17
UL technical data					
General USE					
	Contactor		• •		
<del></del>			AC current	Α	10
	liary contacts according	to UL			A600 - Q600
Ambient conditions					
Temperature					
	Operating temperature	re	,	0.0	<b>5</b> 0
			min	°C	-50
	<del></del>		max	°C	+70
	Storage temperature				
			min	°C	-60
			max	°C	+80
Max altitude				m	3000
Resistance & Protect	ion				
Dallatian dansa					3
Pollution degree Dimensions					Ü

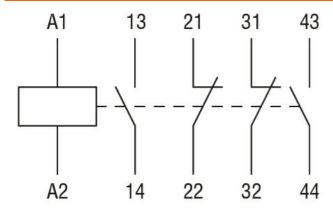


**ENERGY AND AUTOMATION** 





## Wiring diagrams



## Certifications and compliance

Compliance

CSA C22.2 n° 60947-1

CSA C22.2 n° 60947-5-1

IEC/EN 60947-1

IEC/EN 60947-5-1

UL 60947-1

UL 60947-5-1

Certificates

cULus

EAC

## ETIM classification

**ETIM 8.0** 

EC000196 -Contactor relay